

		1								
		OVERAL L	PARTY	' REGISTF	RATION		PART	Y AND GE	NDER	
			Democra	Republic	Unenroll ed /	Democra	Democra	Republic	Independ	Independ ent
		Overall	t	an	Other	t men	t women	ans	ent men	women
UNWEIGHTED COUNT	Unweighted count	504	179	61	264	78	101	61	126	138
Overall, do you think things in	Right Direction	73%	77%	61%	72%	71%	82%	61%	65%	79%
Massachusetts are headed in the right	Wrong Track	19%	14%	32%	19%	20%	10%	32%	26%	13%
direction, or are they off on the wrong track?	Don't Know / Refused	9%	8%	7%	9%	8%	9%	7%	9%	9%
	Total	504	173	55	276	76	96	55	134	142
Favorables - Donald Trump	Favorable	28%	12%	65%	31%	15%	9%	65%	43%	19%
	Unfavorable	64%	83%	20%	61%	76%	88%	20%	50%	72%
	Heard of / Undecided	7%	3%	15%	7%	4%	3%	15%	6%	8%
	Never heard of	%	1%	0%	%	1%	0%	0%	%	0%
	Refused	1%	1%	0%	%	3%	0%	0%	1%	0%
	Total	504	173	55	276	76	96	55	134	142
Favorables - Charlie Baker	Favorable	66%	60%	74%	69%	57%	63%	74%	67%	71%
	Unfavorable	17%	22%	15%	13%	22%	22%	15%	17%	10%
	Heard of / Undecided	12%	12%	10%	13%	12%	13%	10%	13%	12%
	Never heard of	4%	5%	1%	4%	8%	2%	1%	2%	6%
	Refused	1%	%	0%	1%	1%	0%	0%	1%	1%
	Total	504	173	55	276	76	96	55	134	142
Favorables - Elizabeth Warren	Favorable	54%	80%	10%	47%	79%	80%	10%	37%	56%
	Unfavorable	38%	10%	82%	46%	11%	9%	82%	56%	37%
	Heard of / Undecided	7%	8%	7%	6%	6%	9%	7%	6%	6%
	Never heard of	1%	3%	1%	%	4%	2%	1%	0%	1%
	Refused	%	0%	0%	%	0%	0%	0%	1%	0%
	Total	504	173	55	276	76	96	55	134	142
Favorables - Maura Healey	Favorable	40%	49%	22%	39%	43%	54%	22%	26%	51%
	Unfavorable	17%	6%	23%	22%	9%	3%	23%	34%	10%
	Heard of / Undecided	17%	19%	23%	15%	20%	18%	23%	15%	15%
	Never heard of	25%	25%	32%	24%	26%	25%	32%	24%	24%
	Refused	%	1%	0%	%	2%	0%	0%	1%	0%
	Total	504	173	55	276	76	96	55	134	142



		OVERAL L	GEN	DER		AGE CAT	EGORIES	
								_
		Overall	Male	Female	18 to 29	30 to 44	45 to 59	60+
UNWEIGHTED COUNT	Unweighted count	504	243	261	79	106	162	157
Overall, do you think things in	Right Direction	73%	66%	79%	84%	75%	71%	65%
Massachusetts are headed in the right	Wrong Track	19%	26%	12%	8%	16%	22%	25%
direction, or are they off on the wrong track?	Don't Know / Refused	9%	8%	9%	9%	9%	7%	10%
	Total	504	243	261	87	130	146	140
Favorables - Donald Trump	Favorable	28%	37%	19%	14%	26%	26%	40%
	Unfavorable	64%	53%	75%	77%	68%	63%	54%
	Heard of / Undecided	7%	7%	6%	7%	6%	9%	6%
I	Never heard of	%	1%	0%	1%	0%	%	0%
	Refused	1%	1%	0%	1%	0%	2%	0%
	Total	504	243	261	87	130	146	140
Favorables - Charlie Baker	Favorable	66%	65%	68%	58%	54%	74%	75%
	Unfavorable	17%	19%	15%	11%	23%	15%	15%
	Heard of / Undecided	12%	12%	13%	19%	20%	6%	7%
	Never heard of	4%	4%	4%	10%	2%	3%	3%
	Refused	1%	1%	%	2%	0%	1%	0%
	Total	504	243	261	87	130	146	140
Favorables - Elizabeth Warren	Favorable	54%	46%	61%	58%	54%	56%	49%
	Unfavorable	38%	47%	29%	28%	37%	37%	46%
	Heard of / Undecided	7%	6%	8%	10%	7%	6%	5%
	Never heard of	1%	1%	1%	4%	2%	%	%
	Refused	%	%	0%	1%	0%	0%	0%
	Total	504	243	261	87	130	146	140
Favorables - Maura Healey	Favorable	40%	31%	49%	27%	35%	49%	45%
	Unfavorable	17%	26%	7%	8%	19%	18%	17%
	Heard of / Undecided	17%	17%	17%	18%	16%	14%	20%
	Never heard of	25%	25%	26%	45%	29%	19%	17%
	Refused	%	1%	0%	2%	1%	0%	0%
	Total	504	243	261	87	130	146	140



		1	ĺ					
		OVERAL						
		L		AGE AND	GENDER		RA	CE
		Overall	Men age 18-49	Women age 18- 49	Men age 50+	Women age 50+	White / Caucasia n	All others
UNWEIGHTED COUNT	Unweighted count	504	117	112	126	149	411	71
Overall, do you think things in	Right Direction	73%	71%	84%	60%	74%	73%	76%
Massachusetts are headed in the right	Wrong Track	19%	20%	8%	33%	16%	20%	13%
direction, or are they off on the wrong track?	Don't Know / Refused	9%	9%	8%	7%	10%	8%	11%
	Total	504	126	128	117	133	406	83
Favorables - Donald Trump	Favorable	28%	34%	14%	41%	24%	31%	11%
· ·	Unfavorable	64%	56%	80%	50%	70%	62%	81%
	Heard of / Undecided	7%	8%	6%	7%	7%	7%	5%
	Never heard of	%	1%	0%	%	0%	0%	0%
	Refused	1%	1%	0%	2%	0%	%	3%
	Total	504	126	128	117	133	406	83
Favorables - Charlie Baker	Favorable	66%	59%	58%	72%	77%	71%	50%
	Unfavorable	17%	20%	14%	18%	15%	14%	25%
	Heard of / Undecided	12%	16%	20%	6%	7%	12%	15%
	Never heard of	4%	4%	8%	4%	%	3%	9%
	Refused	1%	1%	0%	0%	1%	%	1%
	Total	504	126	128	117	133	406	83
Favorables - Elizabeth Warren	Favorable	54%	45%	61%	47%	62%	50%	83%
	Unfavorable	38%	46%	25%	47%	34%	43%	9%
	Heard of / Undecided	7%	6%	12%	5%	4%	6%	7%
	Never heard of	1%	2%	2%	1%	%	1%	2%
	Refused	%	1%	0%	0%	0%	%	0%
	Total	504	126	128	117	133	406	83
Favorables - Maura Healey	Favorable	40%	24%	42%	38%	56%	43%	30%
	Unfavorable	17%	28%	6%	24%	8%	17%	11%
	Heard of / Undecided	17%	17%	15%	17%	19%	18%	11%
	Never heard of	25%	28%	36%	21%	17%	21%	47%
	Refused	%	2%	0%	0%	0%	%	1%
	Total	504	126	128	117	133	406	83



			Ī							
		OVERAL								
		L		EDUCATION	ON LEVEL	-		INCOME	RANGES	
			High	Some college,	College	A sh . s . s . s		ФО <u>Г</u> І. 4-	Ф 7 Г. 4-	
		Overall	School or less	no degree		Advance d degree	< \$25k	\$75k	\$75k to < \$150k	\$150k +
UNWEIGHTED COUNT	Unweighted count	504	74	J		112	32	137	162	104
Overall, do you think things in	Right Direction	73%	72%	71%	74%	76%	71%	72%	75%	74%
Massachusetts are headed in the right	Wrong Track	19%	19%	18%	20%	19%	23%	17%	18%	20%
direction, or are they off on the wrong track?	Don't Know / Refused	9%	9%	11%	6%	5%	6%	11%	7%	6%
	Total	504	162	112	133	89	41	144	156	95
Favorables - Donald Trump	Favorable	28%	43%	23%	22%	16%	22%	24%	34%	25%
	Unfavorable	64%	51%	65%	71%	76%	73%	68%	57%	69%
	Heard of / Undecided	7%	4%	11%	7%	8%	5%	8%	9%	6%
	Never heard of	%	1%	0%	0%	0%	0%	0%	0%	0%
	Refused	1%	2%	1%	0%	0%	0%	0%	0%	0%
	Total	504	162	112	133	89	41	144	156	95
Favorables - Charlie Baker	Favorable	66%	69%	57%	67%	71%	56%	67%	66%	69%
	Unfavorable	17%	16%	17%	15%	21%	26%	16%	18%	19%
	Heard of / Undecided	12%	10%	17%	15%	7%	16%	10%	14%	8%
	Never heard of	4%	6%	7%	2%	1%	2%	7%	1%	4%
	Refused	1%	0%	2%	1%	0%	0%	1%	1%	0%
	Total	504	162	112	133	89	41	144	156	95
Favorables - Elizabeth Warren	Favorable	54%	40%	58%	63%	63%	76%	58%	51%	48%
	Unfavorable	38%	51%	31%	31%	29%	24%	33%	42%	46%
	Heard of / Undecided	7%	6%	10%	5%	7%	0%	8%	6%	6%
	Never heard of	1%	3%	1%		0%	0%	1%	1%	0%
	Refused	%	0%	1%	0%	0%	0%	0%	0%	0%
	Total	504	162	112	133	89	41	144	156	95
Favorables - Maura Healey	Favorable	40%	28%	31%	51%	58%	35%	39%	43%	45%
	Unfavorable	17%	20%	14%	17%	14%	12%	11%	21%	20%
	Heard of / Undecided	17%				19%	17%	20%	16%	18%
	Never heard of	25%	36%			8%	36%	29%	20%	17%
	Refused	%	0%	1%	1%	0%	0%	1%	1%	0%

504

162

112

133

89

144

156

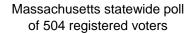
Total



		OVERAL L		REG	IONS		FAV - TRUMP	FAV - BAKER	FAV - WARRE N	FAV- HEALEY
		Overall	Western / Central MA	Southeas t MA	Outer Boston Suburbs	Boston / Inner Suburbs	Total favorable	Total favorable	Total favorable	Total favorable
UNWEIGHTED COUNT	Unweighted count	504	121	77	179		131	347	281	229
Overall, do you think things in	Right Direction	73%	70%	62%	79%	73%	54%	80%	80%	81%
Massachusetts are headed in the right	Wrong Track	19%	16%	26%	16%	21%	38%	15%	12%	12%
direction, or are they off on the wrong track?	Don't Know / Refused	9%	14%	12%	5%	6%	8%	6%	7%	7%
	Total	504	124	80	167	133	141	335	272	204
Favorables - Donald Trump	Favorable	28%	36%	36%	29%	14%	100%	26%	5%	16%
	Unfavorable	64%	57%	61%	60%	78%	0%	66%	92%	80%
	Heard of / Undecided	7%	6%	3%	11%	5%	0%	7%	2%	4%
	Never heard of	%	1%	0%	0%	0%	0%	%	0%	0%
	Refused	1%	0%	0%	0%	3%	0%	1%	1%	0%
	Total	504	124	80	167	133	141	335	272	204
Favorables - Charlie Baker	Favorable	66%	71%	65%	69%	59%	62%	100%	69%	79%
	Unfavorable	17%	12%	18%	17%	20%	25%	0%	16%	14%
	Heard of / Undecided	12%	16%	15%	7%	14%	11%	0%	11%	6%
	Never heard of	4%	2%	1%	6%	5%	2%	0%	3%	
	Refused	1%	0%	0%	0%	2%	0%	0%	1%	%
	Total	504	124	80	167	133	141	335	272	204
Favorables - Elizabeth Warren	Favorable	54%	42%	52%	47%	75%	9%	56%	100%	70%
	Unfavorable	38%	50%	40%	43%	18%	88%	39%	0%	27%
	Heard of / Undecided	7%	6%	8%	8%	6%	3%	5%	0%	4%
	Never heard of	1%	1%	0%	3%	%	0%	0%	0%	
	Refused	%	0%	0%	0%	1%	0%			
	Total	504	124	80	167	133	141	335	272	
Favorables - Maura Healey	Favorable	40%	33%	35%	43%	48%	23%	48%	52%	100%
	Unfavorable	17%	18%	16%	18%	13%	39%	15%	6%	0%
	Heard of / Undecided	17%	19%	23%	16%	12%	13%	16%	18%	0%
	Never heard of	25%	30%	24%	23%	25%	25%	21%	23%	
	Refused	%	0%	1%	0%	1%		%	1%	0%
	Total	504	124	80	167	133	141	335	272	204



		<u> </u>	Ì				1	
		OVERAL	DIRECT	ION OF	BAKE	R JOB	TRUM	1P JOB
		L		ATE		ROVAL	_	ROVAL
		Overall	Right direction	Wrong track	Approve	Disappro ve	Approve	Disappro ve
UNWEIGHTED COUNT	Unweighted count	504	360	102	371	68		
Overall, do you think things in	Right Direction	73%	100%	0%	79%			
Massachusetts are headed in the right	Wrong Track	19%	0%	100%	14%			
direction, or are they off on the wrong track?	Don't Know / Refused	9%	0%	0%	7%			
	Total	504	365	96	371			
Favorables - Donald Trump	Favorable	28%	21%	56%	28%	37%	-	
i avorables - Donaid Trump	Unfavorable	64%	71%	39%	63%			
	Heard of / Undecided	7%	71%	5%	7%			
	Never heard of	%	%	0%	%			
	Refused	1%	1%	0%	1%			
					371			
	Total	504	365	96		68	_	
Favorables - Charlie Baker	Favorable	66%	73%	51%	86%	6%		
	Unfavorable	17%	10%	39%	5%			
	Heard of / Undecided	12%	11%	9%	7%			
	Never heard of	4%	5%	1%	2%			
	Refused	1%	%	0%	%			
	Total	504	365	96	371	68		
Favorables - Elizabeth Warren	Favorable	54%	60%	35%	54%	55%	9%	77%
	Unfavorable	38%	31%	61%	40%	44%	85%	16%
	Heard of / Undecided	7%	7%	3%	6%	0%	5%	6%
	Never heard of	1%	2%	1%	%	1%	%	2%
	Refused	%	%	0%	0%	0%	0%	%
	Total	504	365	96	371	68	148	329
Favorables - Maura Healey	Favorable	40%	45%	26%	45%	37%	25%	50%
	Unfavorable	17%	10%	45%	15%	33%	37%	7%
	Heard of / Undecided	17%	17%	18%	16%	17%	15%	17%
	Never heard of	25%	27%	12%	24%	14%	22%	25%
	Refused	%	%	0%	%	0%	0%	1%
	Total	504	365	96	371	68	148	329





		OVERAL L	UNWEL ADVAN HARASS	NCES /	NFL F	FAN?
	1	Overall	Yes	No	Yes	No
UNWEIGHTED COUNT	Unweighted count	504	110	386	289	212
Overall, do you think things in Massachusetts are headed in the right	Right Direction	73%	72%	72%	77%	68%
direction, or are they off on the wrong track?	Wrong Track	19%	19%	19%	17%	21%
direction, or are they on on the wrong track:	Don't Know / Refused	9%	8%	9%	6%	11%
	Total	504	106	389	292	205
Favorables - Donald Trump	Favorable	28%	22%	30%	26%	29%
	Unfavorable	64%	72%	62%	65%	64%
	Heard of / Undecided	7%	6%	7%	8%	5%
	Never heard of	%	0%	%	%	%
	Refused	1%	0%	1%	%	1%
	Total	504	106	389	292	205
Favorables - Charlie Baker	Favorable	66%	67%	66%	69%	63%
	Unfavorable	17%	19%	16%	17%	16%
	Heard of / Undecided	12%	12%	13%	8%	17%
	Never heard of	4%	1%	5%	5%	3%
	Refused	1%	0%	1%	1%	0%
	Total	504	106	389	292	205
Favorables - Elizabeth Warren	Favorable	54%	64%	51%	52%	57%
	Unfavorable	38%	30%	40%	39%	35%
	Heard of / Undecided	7%	6%	7%	7%	7%
	Never heard of	1%	1%	2%	2%	1%
	Refused	%	0%	%	%	0%
	Total	504	106	389	292	205
Favorables - Maura Healey	Favorable	40%	48%	38%	41%	40%
•	Unfavorable	17%	11%	18%	18%	15%
	Heard of / Undecided	17%	21%	16%	17%	17%
	Never heard of	25%	20%	27%	24%	27%
	Refused	%	0%	1%	1%	0%
	Total	504	106	389	292	205



		<u> </u>	I			1				
		OVERAL								
		L	PARTY	REGISTF	RATION		PART	Y AND GE	NDER	
			Domooro	Republic	Unenroll ed /	Domooro	Domooro	Republic	Indonond	Independ ent
		Overall	t	an	Other	t men	t women	ans	ent men	women
UNWEIGHTED COUNT	Unweighted count	504	179	61	264	78	101	61	126	138
Favorables - Geoff Diehl	Favorable	9%	6%	21%	8%	5%	7%	21%	10%	6%
	Unfavorable	2%	2%	2%	2%	3%	2%	2%	1%	3%
	Heard of / Undecided	9%	8%	29%	7%	6%	10%	29%	5%	8%
	Never heard of	80%	84%	48%	83%	86%	82%	48%	83%	83%
	Refused	0%	0%	0%	0%	0%	0%	0%	0%	0%
	Total	254	89	27	138	46	43	27	64	74
Favorables - Shiva Ayyadurai	Favorable	3%	4%	2%	3%	7%	1%	2%	2%	4%
	Unfavorable	2%	1%	3%	2%	2%	0%	3%	2%	2%
	Heard of / Undecided	9%	8%	10%	10%	4%	11%	10%	9%	11%
	Never heard of	85%	87%	86%	84%	86%	88%	86%	85%	82%
	Refused	%	0%	0%	1%	0%	0%	0%	1%	0%
	Total	253	95	27	132	41	54	27	67	64
Favorables - Beth Lindstrom	Favorable	6%	1%	7%	9%	1%	1%	7%	7%	10%
	Unfavorable	1%	1%	2%	%	3%	0%	2%	1%	0%
	Heard of / Undecided	13%	11%	22%	12%	7%	14%	22%	6%	18%
	Never heard of	80%	86%	69%	78%	89%	84%	69%	85%	72%
	Refused	1%	1%	0%	1%	0%	1%	0%	1%	0%
	Total	256	85	27	145	43	42	27	70	75
Favorables - Setti Warren	Favorable	11%	11%	4%	12%	18%	6%	4%	11%	12%
	Unfavorable	5%	1%	18%	6%	0%	2%	18%	9%	2%
	Heard of / Undecided	15%	15%	8%	17%	15%	16%	8%	19%	15%
	Never heard of	68%	72%	70%	65%	68%	76%	70%	59%	71%
	Refused	1%	%	0%	1%	0%	1%	0%	1%	0%
	Total	241	84	24	133	38	46	24	69	65
Favorables - Bob Massie	Favorable	7%	7%	4%	7%	13%	4%	4%	11%	4%
	Unfavorable	7%	4%	8%	9%	0%	6%	8%	13%	5%
	Heard of / Undecided	21%	26%	26%	17%	14%	32%	26%	17%	18%
	Never heard of	65%	63%	62%	66%	73%	58%	62%	59%	74%
	Refused	%	%	0%	0%	0%	1%	0%	0%	0%
	Total	251	89	27	134	30	59	27	69	65

		OVERAL						
		L	GEN	IDER		AGE CAT	EGORIES	
		Overall	Male	Female	18 to 29	30 to 44	45 to 59	60+
UNWEIGHTED COUNT	Unweighted count	504	243		79		162	157
Favorables - Geoff Diehl	Favorable	9%	11%	6%	7%	8%	9%	9%
	Unfavorable	2%	2%	2%	2%	0%	2%	4%
	Heard of / Undecided	9%	10%	9%	16%	2%	10%	13%
	Never heard of	80%	77%	83%	75%	90%	79%	74%
	Refused	0%	0%	0%	0%	0%	0%	0%
	Total	254	128	126	33	64	82	76
Favorables - Shiva Ayyadurai	Favorable	3%	4%	2%	6%	2%	0%	5%
	Unfavorable	2%	2%	2%	4%	2%	1%	2%
	Heard of / Undecided	9%	9%	10%	25%	5%	4%	9%
	Never heard of	85%	85%	86%	63%	91%	95%	84%
	Refused	%	1%	0%	2%	0%	0%	0%
	Total	253	125	129	43	58	79	73
Favorables - Beth Lindstrom	Favorable	6%	5%	6%	0%	3%	7%	11%
	Unfavorable	1%	2%	0%	2%	2%	1%	0%
	Heard of / Undecided	13%	9%	17%	18%	3%	16%	16%
	Never heard of	80%	83%	76%	77%	92%	77%	72%
	Refused	1%	1%	%	2%	0%	0%	1%
	Total	256	130	126	37	70	79	69
Favorables - Setti Warren	Favorable	11%	13%	8%	9%	13%	10%	9%
	Unfavorable	5%	9%	3%	1%	2%	6%	12%
	Heard of / Undecided	15%	16%	15%	20%	12%	14%	17%
	Never heard of	68%	62%	74%	68%	73%	69%	62%
	Refused	1%	1%	%	2%	0%	0%	1%
	Total	241	118	124	46	62	74	59
Favorables - Bob Massie	Favorable	7%	11%	4%	0%	11%	13%	2%
	Unfavorable	7%	10%	5%	4%	3%	8%	12%
	Heard of / Undecided	21%	17%	25%	21%	26%	20%	18%
	Never heard of	65%	62%	67%	74%	60%	60%	68%
	Refused	%	0%	%	0%	0%	0%	1%
	Total	251	114	137	50	66	68	67



		1					I	
		OVERAL						
		L	_	AGE AND	GENDER		RA	CE
		2	Men age		Men age			
LINIMERCUTED COLINIT	It lower sheet account	Overall	18-49	49	50+	age 50+	n 444	All others
UNWEIGHTED COUNT	Unweighted count	504	117	112	126			71 5%
Favorables - Geoff Diehl	Favorable	9%	16%	6%	7%	7%		
	Unfavorable	2%	1%	0%	3%	4%		2%
	Heard of / Undecided	9%	4%	11%	15%	7%	10%	0%
	Never heard of	80%	79%	83%	75%	82%		93%
	Refused	0%	0%	0%	0%	0%		0%
	Total	254	60	_	68	74		
Favorables - Shiva Ayyadurai	Favorable	3%	2%	5%	5%	1%		0%
	Unfavorable	2%	3%	2%	1%	2%		0%
	Heard of / Undecided	9%	12%	14%	6%	7%		8%
	Never heard of	85%	82%	80%	87%	91%	84%	92%
	Refused	%	1%	0%	0%	0%	%	0%
	Total	253	61	58	64	70	214	32
Favorables - Beth Lindstrom	Favorable	6%	4%	2%	7%	10%	7%	2%
	Unfavorable	1%	3%	0%	1%	0%	1%	3%
	Heard of / Undecided	13%	6%	14%	12%	19%	14%	4%
	Never heard of	80%	86%	84%	80%	71%	78%	91%
	Refused	1%	1%	0%	0%	1%	1%	0%
	Total	256	68	54	62	73	208	41
Favorables - Setti Warren	Favorable	11%	15%	8%	11%	9%	11%	9%
	Unfavorable	5%	3%	2%	15%	3%	6%	4%
	Heard of / Undecided	15%	14%	15%	18%	14%	16%	10%
	Never heard of	68%	67%	75%	56%	74%	67%	77%
	Refused	1%	1%	0%	0%	1%	%	0%
	Total	241	63	61	55	63	197	38
Favorables - Bob Massie	Favorable	7%	15%	5%	6%	2%	7%	6%
	Unfavorable	7%	5%	8%	15%	1%	8%	3%
	Heard of / Undecided	21%	18%	25%	16%	24%	22%	22%
	Never heard of	65%	62%	63%	63%	72%	63%	70%
	Refused	%	0%	0%	0%	1%		0%
	Total	251	64	76	50	61	194	



Field dates: January	/ 5-7. 2018
----------------------	-------------

			Ĭ							
		OVERAL								
		L		EDUCATION	ON LEVEL	-		INCOME	RANGES	
		Overall	High School or less	Some college, no degree	College graduate (BA/BS)	Advance d degree	< \$25k	\$25k to < \$75k	\$75k to <	\$150k +
UNWEIGHTED COUNT	Unweighted count	504		Ŭ	` ,		< φ25K		·	104
Favorables - Geoff Diehl	Favorable	9%				11%	13%			8%
. 4.5.45.65	Unfavorable	2%				0%	0%			2%
	Heard of / Undecided	9%				16%	0%		7%	11%
	Never heard of	80%				73%	87%		77%	78%
	Refused	0%				0%	0%		0%	0%
	Total	254				42	23		70	
Favorables - Shiva Ayyadurai	Favorable	3%	6%	1%	2%	1%	0%	6%	3%	3%
	Unfavorable	2%	0%	5%	2%	2%	2%	1%	3%	4%
	Heard of / Undecided	9%	8%	8%	8%	14%	2%	14%	8%	12%
	Never heard of	85%	86%	84%	87%	83%	96%	80%	86%	82%
	Refused	%	0%	2%	0%	0%	0%	0%	0%	0%
	Total	253	83	50	72	45	22	78	76	44
Favorables - Beth Lindstrom	Favorable	6%	7%	8%	5%	3%	12%	7%	4%	7%
	Unfavorable	1%	0%	2%	1%	2%	0%	0%	3%	2%
	Heard of / Undecided	13%	9%	17%	12%	16%	13%	15%	11%	9%
	Never heard of	80%	84%	71%	82%	79%	75%	77%	83%	82%
	Refused	1%	0%	2%	0%	1%	0%	1%	0%	0%
	Total	256	93	55	64	39	24	80	70	43
Favorables - Setti Warren	Favorable	11%	3%	8%	19%	15%	3%	11%	10%	20%
	Unfavorable	5%	5%	7%	6%	5%	0%	2%	9%	3%
	Heard of / Undecided	15%	10%	8%	16%	28%	10%	13%	16%	19%
	Never heard of	68%	82%	75%	59%	53%	86%		65%	58%
	Refused	1%					0%			
	Total	241	68			40	13			50
Favorables - Bob Massie	Favorable	7%				8%	0%		12%	11%
	Unfavorable	7%				4%	0%		8%	7%
	Heard of / Undecided	21%		15%		39%	22%		22%	22%
	Never heard of	65%				49%	78%		57%	59%
	Refused	%				0%	0%		%	0%
	Total	251	72	52	74	52	23	69	78	52



VDUI	of 504 r	egistered	d voters						
	OVERAL L		REG	IONS		FAV - TRUMP	FAV - BAKER	FAV - WARRE N	FAV- HEALEY
	Overall	Western / Central MA	Southeas		Boston / Inner Suburbs	Total favorable	Total favorable	Total favorable	Total favorable



Field dates: January 5-7, 2018

		OVERAL L		TION OF ATE		R JOB ROVAL		IP JOB ROVAL
		Overall	Right direction	Wrong track	Approve	Disappro ve	Approve	Disappro ve
UNWEIGHTED COUNT	Unweighted count	504	360	102	371	68	142	337
Favorables - Geoff Diehl	Favorable	9%	8%	13%	8%	19%	21%	2%
	Unfavorable	2%	2%	3%	2%	3%	1%	3%
	Heard of / Undecided	9%	8%	13%	9%	10%	12%	6%
	Never heard of	80%	82%	71%	81%	68%	65%	89%
	Refused	0%	0%	0%	0%	0%	0%	0%
	Total	254	190	47	195	30	80	156
Favorables - Shiva Ayyadurai	Favorable	3%	4%	1%	4%	0%	4%	3%
	Unfavorable	2%	2%	3%	2%	3%	3%	2%
	Heard of / Undecided	9%	10%	3%	9%	8%	2%	10%
	Never heard of	85%	84%	92%	85%	89%	91%	85%
	Refused	%	%	0%	0%	0%	0%	1%
	Total	253	189	45	193	30	71	165
Favorables - Beth Lindstrom	Favorable	6%	5%	10%	6%	7%	9%	5%
	Unfavorable	1%	1%	3%	1%	2%	0%	2%
	Heard of / Undecided	13%	13%	17%	14%	13%	12%	12%
	Never heard of	80%	82%	69%	79%	77%	79%	80%
	Refused	1%	%	0%	%	0%	0%	1%
	Total	256	192	43	195	28	79	162
Favorables - Setti Warren	Favorable	11%	14%	5%	13%	2%	5%	13%
	Unfavorable	5%	3%	12%	6%	7%	16%	2%
	Heard of / Undecided	15%	17%	13%	15%	14%	12%	16%
	Never heard of	68%	65%	69%	66%	76%	67%	69%
	Refused	1%	1%	0%	0%	1%	0%	1%
	Total	241	165	52	180	28	59	173
Favorables - Bob Massie	Favorable	7%	8%	6%	7%	10%	7%	7%
	Unfavorable	7%	7%	8%	7%	4%	13%	5%
	Heard of / Undecided	21%	20%	16%	22%	15%	15%	22%
	Never heard of	65%	65%	70%	64%	70%	65%	66%
	Refused	%	0%	0%	0%	1%	0%	%
	Total	251	180	45	178	38	74	166



		OVERAL L		COME NCES / SMENT?	NFL F	AN?
		Overall	Yes	No	Yes	No
UNWEIGHTED COUNT	Unweighted count	504	110	386	289	212
Favorables - Geoff Diehl	Favorable	9%	7%	9%	10%	6%
	Unfavorable	2%	1%	3%	1%	3%
	Heard of / Undecided	9%	10%	9%	11%	8%
	Never heard of	80%	83%	80%	77%	83%
	Refused	0%	0%	0%	0%	0%
	Total	254	43	206	150	101
Favorables - Shiva Ayyadurai	Favorable	3%	0%	4%	3%	4%
	Unfavorable	2%	3%	1%	1%	3%
	Heard of / Undecided	9%	7%	9%	11%	8%
	Never heard of	85%	90%	85%	85%	86%
	Refused	%	0%	%	1%	0%
	Total	253	59	190	152	97
Favorables - Beth Lindstrom	Favorable	6%	4%	6%	6%	5%
	Unfavorable	1%	1%	1%	1%	1%
	Heard of / Undecided	13%	19%	11%	15%	10%
	Never heard of	80%	76%	81%	77%	84%
	Refused	1%	0%	1%	1%	%
	Total	256	44	208	149	104
Favorables - Setti Warren	Favorable	11%	7%	11%	13%	8%
	Unfavorable	5%	2%	7%	4%	8%
	Heard of / Undecided	15%	17%	14%	13%	19%
	Never heard of	68%	73%	68%	70%	65%
	Refused	1%	1%	%	1%	0%
	Total	241	54	182	138	102
Favorables - Bob Massie	Favorable	7%	9%	6%	7%	7%
	Unfavorable	7%	6%	7%	9%	5%
	Heard of / Undecided	21%	20%	22%	17%	27%
	Never heard of	65%	65%	64%	67%	61%
	Refused	%	1%	0%	%	0%
	Total	251	58	191	141	106



		OVERAL L	PARTY	'REGISTF	RATION		PART	Y AND GE	NDER	
		Overall	Democra t	Republic an	Unenroll ed / Other	Democra t men	Democra t women		Independ ent men	Independ ent women
UNWEIGHTED COUNT	Unweighted count	504	179	61	264	78	101	61	126	138
Favorables - Jay Gonzalez	Favorable	12%	15%	3%	12%	22%	10%	3%	8%	15%
	Unfavorable	1%	1%	1%	1%	0%	2%	1%	1%	1%
	Heard of / Undecided	14%	12%	17%	14%	12%	13%	17%	15%	14%
	Never heard of	72%	71%	78%	72%	66%	75%	78%	75%	70%
	Refused	%	0%	0%	1%	0%	0%	0%	1%	0%
	Total	252	83	28	141	34	48	28	67	74
Favorables - John Kingston	Favorable	3%	4%	10%	1%	4%	5%	10%	1%	1%
	Unfavorable	2%	1%	3%	3%	1%	0%	3%	2%	4%
	Heard of / Undecided	12%	10%	22%	11%	5%	17%	22%	8%	14%
	Never heard of	82%	84%	65%	84%	90%	77%	65%	88%	81%
	Refused	%	%	0%	1%	0%	1%	0%	1%	0%
	Total	249	79	31	139	42	37	31	67	72
Do you approve or disapprove of the job	Approve	74%	67%	87%	75%	62%	72%	87%	74%	75%
Charlie Baker is doing as Governor?	Disapprove	13%	17%	8%	12%	18%	17%	8%	16%	9%
	Don't Know / Undecided (do not read)	13%	15%	5%	13%	20%	12%	5%	10%	16%
	Total	504	173	55	276	76	96	55	134	142



		OVERAL L	GEN	IDER		AGE CAT	EGORIES	
		Overall	Male	Female	18 to 29	30 to 44	45 to 59	60+
UNWEIGHTED COUNT	Unweighted count	504	243	261	79	106	162	157
Favorables - Jay Gonzalez	Favorable	12%	12%	12%	19%	10%	12%	9%
	Unfavorable	1%	1%	1%	2%	2%	1%	1%
	Heard of / Undecided	14%	14%	14%	16%	10%	10%	21%
	Never heard of	72%	73%	72%	62%	78%	77%	69%
	Refused	%	1%	0%	2%	0%	0%	0%
	Total	252	115	137	45	61	76	69
Favorables - John Kingston	Favorable	3%	4%	2%	5%	0%	5%	3%
	Unfavorable	2%	2%	3%	2%	0%	5%	3%
	Heard of / Undecided	12%	11%	14%	12%	8%	18%	11%
	Never heard of	82%	82%	81%	79%	92%	72%	82%
	Refused	%	1%	%	2%	0%	0%	%
	Total	249	131	118	40	72	63	74
Do you approve or disapprove of the job	Approve	74%	72%	75%	61%	71%	77%	80%
Charlie Baker is doing as Governor?	Disapprove	13%	16%	11%	7%	18%	12%	14%
·	Don't Know / Undecided (do not read)	13%	12%	14%	32%	11%	10%	6%
	Total	504	243	261	87	130	146	140



		OVERAL L		AGE AND	GENDER		R <i>A</i>	\CE
		Overall	Men age 18-49	Women age 18- 49	Men age 50+	Women age 50+	White / Caucasia n	All others
UNWEIGHTED COUNT	Unweighted count	504	117	112	126	149	411	71
Favorables - Jay Gonzalez	Favorable	12%	15%	14%	8%	11%	11%	17%
	Unfavorable	1%	1%	2%	1%	1%	1%	3%
	Heard of / Undecided	14%	9%	18%	20%	11%	14%	13%
	Never heard of	72%	73%	67%	72%	77%	74%	68%
	Refused	%	1%	0%	0%	0%	%	0%
	Total	252	60	60	54	77	208	37
Favorables - John Kingston	Favorable	3%	2%	3%	6%	1%	3%	4%
	Unfavorable	2%	1%	1%	3%	4%	3%	2%
	Heard of / Undecided	12%	6%	16%	15%	12%	13%	8%
	Never heard of	82%	89%	79%	76%	83%	81%	87%
	Refused	%	1%	0%	0%	1%	%	0%
	Total	249	65	57	66	61	193	49
Do you approve or disapprove of the job	Approve	74%	67%	68%	78%	81%	76%	63%
Charlie Baker is doing as Governor?	Disapprove	13%	17%	9%	14%	14%	12%	19%
-	Don't Know / Undecided (do not read)	13%	16%	23%	8%	5%	12%	18%
	Total	504	126	128	117	133	406	83



		OVERAL L		EDUCATION	ON LEVEL			INCOME	RANGES	
		Overall	High School or less	Some college, no degree		Advance d degree	< \$25k	\$25k to < \$75k	\$75k to < \$150k	\$150k +
UNWEIGHTED COUNT	Unweighted count	504	74	126	184	112	32	137	162	104
Favorables - Jay Gonzalez	Favorable	12%	11%	13%	13%	11%	2%	14%	10%	15%
	Unfavorable	1%	0%	2%	1%	3%	6%	%	0%	2%
	Heard of / Undecided	14%	9%	9%	24%	19%	8%	18%	15%	18%
<u>L</u>	Never heard of	72%	80%	74%	62%	68%	84%	67%	75%	66%
	Refused	%	0%	2%	0%	0%	0%	0%	0%	0%
	Total	252	86	54	68	37	20	79	70	
Favorables - John Kingston	Favorable	3%	3%	3%	5%	2%	0%	0%	6%	- 7.0
	Unfavorable	2%	2%	0%	4%	4%	0%	3%	2%	-74
	Heard of / Undecided	12%	10%	9%	14%	17%	0%	14%	16%	13%
	Never heard of	82%	85%	87%	76%	77%	100%	83%	76%	80%
	Refused	%	0%	2%	1%	0%	0%	0%	%	0%
	Total	249	80	58	64	44	16	66	82	51
Do you approve or disapprove of the job	Approve	74%	79%	65%	69%	80%	64%	76%	74%	74%
Charlie Baker is doing as Governor?	Disapprove	13%	12%	14%	16%	12%	26%	11%	16%	13%
	Don't Know / Undecided (do not read)	13%	9%	21%	15%	8%	10%	14%	10%	13%

504

162

112

133

89

41

144

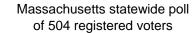
156

95

Total

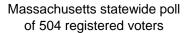


		OVERAL L		REG	IONS		FAV - TRUMP	FAV - BAKER	FAV - WARRE N	FAV- HEALEY
		Overall	Western / Central MA	Southeas t MA	Outer Boston Suburbs	Boston / Inner Suburbs	Total favorable	Total favorable	Total favorable	Total favorable
UNWEIGHTED COUNT	Unweighted count	504	121	77	179	127	131	347	281	229
avorables - Jay Gonzalez	Favorable	12%	16%	10%	10%	13%	14%	12%	13%	16%
	Unfavorable	1%	3%	1%	1%	0%	2%	%	0%	1%
	Heard of / Undecided	14%	13%	25%	9%	15%	11%	16%	16%	16%
	Never heard of	72%	68%	64%	81%	71%	74%	71%	72%	67%
	Refused	%	0%	0%	0%	1%	0%	0%	0%	0%
	Total	252	64	42	85	60	66	174	133	107
Favorables - John Kingston	Favorable	3%	0%	5%	4%	4%	4%	5%	3%	5%
	Unfavorable	2%	5%	1%	3%	1%	2%	2%	2%	1%
	Heard of / Undecided	12%	11%	13%	14%	11%	9%	14%	12%	17%
	Never heard of	82%	83%	82%	80%	83%	85%	79%	82%	77%
	Refused	%	1%	0%	0%	1%	0%	0%	%	%
	Total	249	54	46	82	66	78	162	131	84
Do you approve or disapprove of the job	Approve	74%	80%	70%	74%	70%	75%	95%	74%	82%
Charlie Baker is doing as Governor?	Disapprove	13%	9%	17%	12%	18%	18%	1%	14%	12%
	Don't Know / Undecided (do not read)	13%	11%	13%	15%	12%	7%	4%	12%	6%
	Total	504	124	80	167	133	141	335	272	204





		OVERAL L	DIRECT ST/	TON OF ATE		R JOB OVAL		IP JOB OVAL
		Overall	Right direction	Wrong track	Approve	Disappro ve	Approve	Disappro ve
UNWEIGHTED COUNT	Unweighted count	504	360	102	371	68	142	337
Favorables - Jay Gonzalez	Favorable	12%	14%	3%	12%	17%	15%	11%
	Unfavorable	1%	1%	5%	%	4%	2%	1%
	Heard of / Undecided	14%	16%	11%	16%	7%	9%	17%
	Never heard of	72%	69%	82%	71%	71%	74%	71%
	Refused	%	%	0%	0%	0%	0%	1%
	Total	252	193	38	191	28	71	165
Favorables - John Kingston	Favorable	3%	4%	1%	4%	0%	5%	2%
	Unfavorable	2%	2%	6%	2%	8%	2%	3%
	Heard of / Undecided	12%	13%	12%	13%	11%	10%	11%
	Never heard of	82%	81%	81%	82%	81%	83%	84%
	Refused	%	1%	0%	0%	1%	0%	1%
	Total	249	173	51	179	36	80	155
Do you approve or disapprove of the job	Approve	74%	80%	54%	100%	0%	76%	73%
Charlie Baker is doing as Governor?	Disapprove	13%	7%	36%	0%	100%	18%	12%
•	Don't Know / Undecided (do not read)	13%	13%	10%	0%	0%	7%	15%
	Total	504	365	96	371	68	148	329





		OVERAL L	UNWEL ADVAN HARASS	ICES /	NFL F	AN?
		Overall	Yes	No	Yes	No
UNWEIGHTED COUNT	Unweighted count	504	110	386	289	212
Favorables - Jay Gonzalez	Favorable	12%	9%	13%	14%	10%
	Unfavorable	1%	0%	2%	2%	0%
	Heard of / Undecided	14%	13%	14%	14%	14%
	Never heard of	72%	77%	70%	69%	76%
	Refused	%	0%	%	1%	0%
	Total	252	63	183	141	106
Favorables - John Kingston	Favorable	3%	3%	3%	3%	3%
	Unfavorable	2%	2%	3%	1%	4%
	Heard of / Undecided	12%	14%	10%	13%	11%
	Never heard of	82%	80%	84%	82%	82%
	Refused	%	1%	%	1%	0%
	Total	249	39	203	142	104
Do you approve or disapprove of the job	Approve	74%	73%	73%	75%	71%
Charlie Baker is doing as Governor?	Disapprove	13%	15%	13%	13%	14%
	Don't Know / Undecided (do not read)	13%	12%	14%	12%	15%
	Total	504	106	389	292	205



		OVERAL L		/ REGISTR	RATION		PART	Y AND GE	ENDER	
		Overall		Republic an	Unenroll	Democra t men		Republic ans		Independ ent women
UNWEIGHTED COUNT	Unweighted count	504	t 179	Ţ				ans 61	ent men 126	
Do you approve or disapprove of the way	Approve	45%		_	_	_	-		_	
Governor Charlie Baker is handling the	Disapprove	19%				29%				15%
situation with the MBTA?	Don't Know / Undecided (do not read)	37%								
	Total	504	173	55	276	76	96	55	134	142
Do you think the MBTA is doing a better job	Better	45%	48%	38%	45%	43%	53%	38%	49%	40%
handling the cold and snow this winter than	Worse	3%	4%	1%	2%	7%	2%	1%	3%	2%
ame?	Same	30%	30%	33%	29%	35%	27%	33%	30%	29%
	Don't Know / Refused	22%	17%	28%	23%	15%	19%	28%	18%	28%
	Total	504	173	55	276	76	96	55	134	142
As you may have heard, former Governor	A good idea	54%	47%	71%	55%	49%	46%	71%	57%	53%
Mitt Romney is considering running for	A bad idea	29%	36%	23%	26%	39%	34%	23%	26%	26%
Senate in Utah. Do you think this is	Both / neither / depends (not read)	6%	2%	3%	8%	1%	3%	3%	6%	10%
	Don't Know / Undecided (not read)	11%	15%	3%	11%	11%	18%	3%	11%	11%
	Total	504	173	55	276	76			134	142
Do you approve or disapprove of the job	Approve	29%	12%	64%	33%	14%	11%	64%	45%	22%
Donald Trump is doing as President?	Disapprove	65%	84%	29%	61%	77%	89%	29%	50%	
	Don't Know / Undecided (not read)	5%	4%	7%	6%	9%	0%	7%	5%	7%
	Total	504	173	55	276	76	96	55	134	142
Do you think Donald Trump is fit to be	Yes he is	33%	13%	75%	38%	17%	10%	75%	53%	23%
president, or not?	No he is not	62%	82%	22%	57%	74%	89%	22%	43%	70%
[r	Don't Know / Undecided (not read)	5%	5%	3%	5%	9%	2%	3%	4%	7%
	Total	504	173	55	276	76	96	55	134	142



		OVERAL L	GEN	DER		AGE CAT	EGORIES	
		Overall	Male	Female	18 to 29	30 to 44	45 to 59	60+
UNWEIGHTED COUNT	Unweighted count	504	243	261	79	106	162	157
Do you approve or disapprove of the way	Approve	45%	43%	46%	36%	44%	43%	53%
Governor Charlie Baker is handling the	Disapprove	19%	22%	16%	23%	18%	21%	14%
situation with the MBTA?	Don't Know / Undecided (do not read)	37%	35%	38%	41%	38%	36%	33%
	Total	504	243	261	87	130	146	140
Do you think the MBTA is doing a better job	Better	45%	44%	46%	36%	50%	50%	41%
handling the cold and snow this winter than	Worse	3%	4%	2%	2%	6%	1%	1%
orevious winters, a worse job, or about the same?	Same	30%	33%	28%	42%	20%	26%	35%
	Don't Know / Refused	22%	19%	25%	19%	23%	22%	22%
	Total	504	243	261	87	130	146	140
As you may have heard, former Governor	A good idea	54%	56%	52%	54%	57%	52%	54%
Mitt Romney is considering running for	A bad idea	29%	29%	29%	19%	27%	33%	33%
Senate in Utah. Do you think this is	Both / neither / depends (not read)	6%	4%	7%	6%	6%	5%	6%
	Don't Know / Undecided (not read)	11%	10%	13%	22%	10%	11%	7%
	Total	504	243	261	87	130	146	140
Do you approve or disapprove of the job	Approve	29%	39%	20%	14%	24%	29%	45%
Donald Trump is doing as President?	Disapprove	65%	54%	76%	80%	71%	65%	52%
	Don't Know / Undecided (not read)	5%	7%	4%	7%	5%	7%	4%
	Total	504	243	261	87	130	146	140
Do you think Donald Trump is fit to be	Yes he is	33%	45%	22%	20%	31%	32%	46%
president, or not?	No he is not	62%	49%	73%	76%	68%	58%	51%
	Don't Know / Undecided (not read)	5%	6%	4%	5%	2%	10%	3%
	Total	504	243	261	87	130	146	140



		OVERAL		405 4115	OFNIDED			05
		<u> </u>		AGE AND	GENDER	Ī	RA	CE
				Women			White /	
			Men age	age 18-	Men age	Women	Caucasia	
		Overall	18-49	49	50+	age 50+	n	All others
UNWEIGHTED COUNT	Unweighted count	504	117	112	126	149	411	71
Do you approve or disapprove of the way	Approve	45%	40%	42%	45%	51%	46%	36%
Governor Charlie Baker is handling the	Disapprove	19%	27%	14%	17%	18%	17%	27%
situation with the MBTA?	Don't Know / Undecided (do not read)	37%	33%	44%	38%	32%	37%	37%
	Total	504	126	128	117	133	406	83
Do you think the MBTA is doing a better job	Better	45%	44%	46%	45%	46%	46%	42%
handling the cold and snow this winter than	Worse	3%	6%	2%	1%	2%	3%	1%
previous winters, a worse job, or about the same?	Same	30%	33%	26%	33%	29%	28%	39%
	Don't Know / Refused	22%	17%	26%	21%	23%	22%	18%
	Total	504	126	128	117	133	406	83
As you may have heard, former Governor	A good idea	54%	59%	54%	54%	50%	56%	42%
Mitt Romney is considering running for	A bad idea	29%	23%	24%	36%	34%	30%	28%
Senate in Utah. Do you think this is	Both / neither / depends (not read)	6%	6%	7%	3%	7%	5%	7%
	Don't Know / Undecided (not read)	11%	13%	16%	7%	9%	9%	23%
	Total	504	126	128	117	133	406	83
Do you approve or disapprove of the job	Approve	29%	35%	11%	44%	29%	33%	10%
Donald Trump is doing as President?	Disapprove	65%	61%	83%	46%	70%	63%	82%
	Don't Know / Undecided (not read)	5%	4%	7%	10%	1%	4%	8%
	Total	504	126	128	117	133	406	83
Do you think Donald Trump is fit to be	Yes he is	33%	40%	16%	50%	28%	37%	12%
president, or not?	No he is not	62%	56%	79%	42%	69%	59%	81%
	Don't Know / Undecided (not read)	5%	4%	5%	8%	4%	5%	7%
	Total	504	126	128	117	133	406	83




OVERAL L **EDUCATION LEVEL INCOME RANGES** Some High college, College School or \$25k to < \$75k to < graduate Advance no less degree (BA/BS) d degree < \$25k \$75k \$150k \$150k + Overall UNWEIGHTED COUNT Unweighted count 504 74 126 184 112 137 162 104 31% 44% 38% 47% 40% Do you approve or disapprove of the way Approve 45% 55% 43% 45% Governor Charlie Baker is handling the 19% 15% 19% 18% 23% 20% 27% 18% 19% Disapprove situation with the MBTA? Don't Know / Undecided (do not 37% 27% 46% 37% 41% 35% 36% 36% 41% read) Total 504 162 112 133 89 41 144 156 95 Do you think the MBTA is doing a better job Better 45% 50% 35% 52% 36% 59% 38% 44% 50% handling the cold and snow this winter than Worse 3% 3% 3% 5% 0% 4% 1% 3% 4% previous winters, a worse job, or about the Same 30% 30% 33% 29% 30% 16% 38% 31% 24% same? Don't Know / Refused 22% 17% 29% 15% 34% 21% 23% 23% 22% Total 504 162 112 133 89 41 144 156 95 As you may have heard, former Governor 54% 46% 48% 60% 67% 47% 47% 57% 65% A good idea Mitt Romney is considering running for A bad idea 29% 38% 27% 25% 23% 44% 35% 27% 22% Senate in Utah. Do you think this is... Both / neither / depends (not 2% 6% 4% 11% 4% 5% 0% 6% 9% read) Don't Know / Undecided (not 11% 12% 15% 11% 6% 9% 12% 7% 11% read) Total 504 162 112 133 89 41 144 156 95 Do you approve or disapprove of the job Approve 29% 42% 28% 23% 18% 26% 24% 35% 28% Donald Trump is doing as President? 70% 65% 52% 66% 74% 77% 69% 71% 60% Disapprove 5% 6% 7% 3% 2% Don't Know / Undecided (not 5% 5% 5% 6% read) Total 504 162 112 133 89 41 144 156 95 33% 29% 28% 21% 29% 26% 31% Do you think Donald Trump is fit to be 48% 42% Yes he is president, or not? 62% 48% 65% 68% 75% 69% 69% 54% 63% No he is not Don't Know / Undecided (not 5% 5% 6% 4% 5% 2% 5% 4% 6% read) Total 504 162 112 133 89 41 144 95 156



FAV -WARRE **OVERAL** FAV -FAV -FAV-TRUMP **BAKER HEALEY** L **REGIONS** Ν Western Boston / Outer Southeas / Central **Boston** Inner Total Total Total Total MA t MA Suburbs Suburbs favorable favorable favorable favorable Overall UNWEIGHTED COUNT Unweighted count 504 121 77 179 127 131 347 281 229 47% 45% 45% 50% 57% 51% Do you approve or disapprove of the way Approve 45% 38% 40% Governor Charlie Baker is handling the 19% 10% 20% 23% 21% 21% 12% 20% 21% Disapprove situation with the MBTA? Don't Know / Undecided (do not 37% 43% 42% 32% 34% 29% 31% 40% 29% read) Total 504 124 80 167 133 141 335 272 204 Do you think the MBTA is doing a better job Better 45% 35% 37% 53% 50% 45% 49% 45% 52% handling the cold and snow this winter than Worse 3% 3% 4% 3% 2% 2% 3% 2% 1% previous winters, a worse job, or about the Same 30% 28% 31% 27% 34% 32% 29% 30% 27% same? 19% Don't Know / Refused 22% 35% 29% 16% 13% 21% 21% 22% Total 504 124 80 167 133 141 335 272 204 As you may have heard, former Governor 54% 48% 57% 59% 52% 65% 60% 52% 62% A good idea Mitt Romney is considering running for A bad idea 29% 37% 29% 25% 27% 27% 25% 31% 26% Senate in Utah. Do you think this is... Both / neither / depends (not 6% 6% 8% 4% 6% 5% 5% 6% 4% read) Don't Know / Undecided (not 11% 10% 6% 12% 16% 4% 10% 11% 8% read) Total 504 124 80 167 133 141 335 272 204 Do you approve or disapprove of the job 29% 40% 36% 30% 15% 92% 28% 5% 18% Approve Donald Trump is doing as President? 57% 80% 65% 59% 63% 81% 7% 67% 93% Disapprove 5% 5% 7% 5% 1% Don't Know / Undecided (not 4% 4% 1% 2% read) Total 504 124 80 167 133 141 335 272 204 33% 39% 19% 32% 20% Do you think Donald Trump is fit to be 44% 34% 96% 5% Yes he is president, or not? 62% 54% 60% 57% 76% 2% 63% 90% 77% No he is not Don't Know / Undecided (not 5% 2% 1% 9% 5% 2% 4% 5% 3% read) Total 504 124 80 167 133 141 335 272 204



		OVERAL L	DIRECT ST/	TON OF ATE		R JOB OVAL	_	IP JOB ROVAL
		Ouranall	Right	Wrong	A	Disappro	A = = = = =	Disappro
UNWEIGHTED COUNT	Unweighted count	Overall 504	direction 360	track 102	Approve 371	ve 68	Approve 142	ve 337
		45%	48%					
Do you approve or disapprove of the way Governor Charlie Baker is handling the	Approve			37%	56%	11%	51%	
situation with the MBTA?	Disapprove	19%	15%	29%	12%	59%	17%	
	Don't Know / Undecided (do not read)	37%	36%	34%	32%	30%	32%	38%
	Total	504	365	96	371	68	148	329
Do you think the MBTA is doing a better job	Better	45%	46%	43%	49%	35%	46%	45%
nandling the cold and snow this winter than previous winters, a worse job, or about the same?	Worse	3%	3%	4%	2%	8%	2%	4%
	Same	30%	31%	33%	28%	39%	30%	30%
	Don't Know / Refused	22%	21%	20%	21%	19%	21%	22%
	Total	504	365	96	371	68	148	329
As you may have heard, former Governor	A good idea	54%	58%	55%	58%	42%	62%	52%
Mitt Romney is considering running for	A bad idea	29%	26%	32%	26%	43%	29%	29%
Senate in Utah. Do you think this is	Both / neither / depends (not read)	6%	4%	6%	6%	7%	4%	6%
	Don't Know / Undecided (not read)	11%	12%	7%	10%	8%	5%	13%
	Total	504	365	96	371	68	148	329
Do you approve or disapprove of the job	Approve	29%	21%	57%	30%	38%	100%	0%
Donald Trump is doing as President?	Disapprove	65%	73%	39%	65%	59%	0%	100%
	Don't Know / Undecided (not read)	5%	5%	3%	5%	2%	0%	0%
	Total	504	365	96	371	68	148	329
Do you think Donald Trump is fit to be	Yes he is	33%	25%	59%	35%	41%	96%	4%
president, or not?	No he is not	62%	70%	39%	61%	57%	3%	91%
	Don't Know / Undecided (not read)	5%	5%	2%	4%	2%	1%	5%
	Total	504	365	96	371	68	148	329





		OVERAL L	UNWEL ADVAN HARASS	ICES /	NFL F	FAN?
		Overall	Yes	No	Yes	No
UNWEIGHTED COUNT	Unweighted count	504	110	386	289	212
Do you approve or disapprove of the way	Approve	45%	45%	44%	45%	41%
Governor Charlie Baker is handling the	Disapprove	19%	13%	21%	21%	16%
situation with the MBTA?	Don't Know / Undecided (do not read)	37%	42%	35%	33%	43%
	Total	504	106	389	292	205
Do you think the MBTA is doing a better job	Better	45%	50%	44%	49%	40%
handling the cold and snow this winter than	Worse	3%	2%	3%	4%	2%
previous winters, a worse job, or about the	Same	30%	19%	34%	31%	29%
same?	Don't Know / Refused	22%	29%	19%	17%	29%
	Total	504	106	389	292	205
As you may have heard, former Governor	A good idea	54%	65%	52%	57%	49%
Mitt Romney is considering running for	A bad idea	29%	26%	29%	27%	32%
Senate in Utah. Do you think this is	Both / neither / depends (not read)	6%	1%	7%	5%	7%
	Don't Know / Undecided (not read)	11%	7%	13%	11%	12%
	Total	504	106	389	292	205
Do you approve or disapprove of the job	Approve	29%	21%	32%	27%	31%
Donald Trump is doing as President?	Disapprove	65%	75%	63%	67%	63%
	Don't Know / Undecided (not read)	5%	4%	5%	5%	5%
	Total	504	106	389	292	205
Do you think Donald Trump is fit to be	Yes he is	33%	26%	36%	33%	33%
president, or not?	No he is not	62%	70%	59%	61%	63%
	Don't Know / Undecided (not read)	5%	4%	5%	6%	4%
	Total	504	106	389	292	205



		OVERAL L		' REGISTF	RATION		PART	Y AND GE	NDER	
		Overall	Democra t	Republic an	Unenroll ed / Other	Democra t men	Democra t women	Republic ans	Independ ent men	Independ ent women
UNWEIGHTED COUNT	Unweighted count	504	179	61	264	78	101	61	126	138
Do you think the ways Donald Trump's uses	Appropriate	13%	5%	31%	15%	6%	3%	31%	23%	8%
Twitter are appropriate or inappropriate,	Inappropriate	80%	92%	59%	77%	90%	93%	59%	66%	88%
given his position?	Don't Know / Undecided (not read)	6%	3%	10%	8%	3%	3%	10%	11%	4%
	Total	504	173	55	276	76	96	55	134	142
TRUMP EFFECT ON: The country as a	Good	28%	11%	67%	31%	16%	6%	67%	43%	20%
whole	Bad	59%	76%	16%	57%	67%	83%	16%	42%	71%
	Not much difference	9%	8%	9%	9%	9%	8%	9%	12%	7%
	Combo / depends (not read)	1%	1%	2%	1%	2%	%	2%	1%	1%
	Don't Know / Refused	3%	4%	6%	2%	6%	3%	6%	2%	1%
	Total	504	173	55	276	76	96	55	134	142
TRUMP EFFECT ON: The commonwealth	Good	20%	11%	41%	21%	15%	7%	41%	28%	14%
of Massachusetts	Bad	40%	58%	4%	37%	51%	63%	4%	24%	48%
	Not much difference	35%	27%	51%	36%	29%	26%	51%	42%	30%
	Combo / depends (not read)	%	1%	0%	1%	1%	%	0%	1%	%
	Don't Know / Refused	5%	3%	4%	6%	4%	3%	4%	5%	7%
	Total	504	173	55	276	76	96	55	134	142
TRUMP EFFECT ON: People like you	Good	27%	12%	56%	31%	11%	12%	56%	43%	20%
	Bad	47%	64%	6%	44%	61%	66%	6%	28%	59%
	Not much difference	22%	21%	27%	22%	23%	20%	27%	26%	18%
	Combo / depends (not read)	1%	3%	2%	1%	4%	1%	2%	0%	1%
	Don't Know / Refused	2%	1%	8%	2%	1%	%	8%	3%	2%
	Total	504	173	55	276	76	96	55	134	142
TRUMP EFFECT ON: Relations with other	Good	23%	11%	46%	26%	17%	7%	46%	36%	16%
countries	Bad	66%	83%	33%	62%	77%	89%	33%	50%	73%
	Not much difference	7%	2%	15%	9%	0%	4%	15%	13%	5%
	Combo / depends (not read)	2%	1%	5%	1%	2%	%	5%	1%	2%
	Don't Know / Refused	2%	2%	2%	2%	5%	0%	2%	0%	3%
	Total	504	173	55	276	76	96	55	134	142



OVERAL GENDER AGE CATEGORIES 18 to 29 30 to 44 45 to 59 60+ Overall Male Female UNWEIGHTED COUNT Unweighted count 504 243 261 79 106 162 157 19% 7% 7% 24% Do you think the ways Donald Trump's uses Appropriate 13% 11% 9% Twitter are appropriate or inappropriate, 80% 72% 88% 93% 85% 82% 67% Inappropriate given his position? Don't Know / Undecided (not 6% 8% 5% 1% 4% 10% 9% read) Total 504 243 261 87 130 146 140 TRUMP EFFECT ON: The country as a Good 28% 39% 18% 15% 23% 27% 42% whole Bad 59% 46% 71% 72% 64% 60% 45% Not much difference 9% 10% 8% 8% 11% 9% 8% Combo / depends (not read) 1% 1% 1% 4% 1% 0% 1% Don't Know / Refused 3% 4% 2% 2% 1% 4% 4% 504 243 261 87 130 140 Total 146 TRUMP EFFECT ON: The commonwealth Good 20% 27% 13% 16% 15% 22% 25% of Massachusetts 30% 50% 39% 38% Bad 40% 40% 44% 37% 32% 37% 42% 29% Not much difference 35% 31% Combo / depends (not read) 1% 2% 0% % Don't Know / Refused 5% 5% 5% 6% 3% 5% 6% Total 504 243 261 87 130 146 140 27% 36% 19% 18% 28% 27% 32% TRUMP EFFECT ON: People like you Good 47% 35% 57% 49% 54% 34% Bad 51% Not much difference 22% 24% 21% 25% 18% 17% 30% Combo / depends (not read) 1% 1% 1% 1% 3% 1% Don't Know / Refused 2% 3% 2% 5% 1% 1% 3% 504 243 261 87 130 140 Total 146 TRUMP EFFECT ON: Relations with other 23% 32% 15% 34% Good 10% 17% 25% countries Bad 66% 55% 77% 79% 71% 65% 55% Not much difference 7% 10% 5% 8% 10% 6% 5% Combo / depends (not read) 2% 2% 1% 1% 4% 0% 1% 2% 2% 2% 3% 1% 3% 1% Don't Know / Refused Total 504 243 261 87 130 146 140



		1	Ï				1	
		OVERAL						
		L		AGE AND	GENDER		RA	CE
				Women			White /	
		0	Men age	age 18-	Men age		Caucasia	Λ II . a tha a ma
UNWEIGHTED COUNT	Unweighted count	Overall 504	18-49 117	49 112	50+ 126	age 50+ 149	n 411	All others 71
Do you think the ways Donald Trump's uses	Appropriate	13%	14%	4%	25%	10%	14%	6%
Twitter are appropriate or inappropriate,	Inappropriate	80%		94%	65%	83%	79%	91%
given his position?	Don't Know / Undecided (not	6%		2%	10%	8%		3%
	read)	0%	076	270	10%	070	1 70	3%
	Total	504	126	128	117	133	406	83
TRUMP EFFECT ON: The country as a	Good	28%	33%	13%	45%	24%	30%	14%
whole	Bad	59%	52%	76%	39%	66%	57%	73%
	Not much difference	9%	11%	9%	10%	7%	9%	9%
	Combo / depends (not read)	1%	1%	2%	1%	%	1%	1%
	Don't Know / Refused	3%	3%	1%	6%	3%	3%	3%
	Total	504	126	128	117	133	406	83
TRUMP EFFECT ON: The commonwealth	Good	20%	25%	11%	29%	15%	21%	9%
of Massachusetts	Bad	40%	30%	49%	30%	51%	37%	59%
	Not much difference	35%	40%	36%	35%	28%	36%	25%
	Combo / depends (not read)	%	1%	0%	0%	1%	%	1%
	Don't Know / Refused	5%	4%	4%	6%	6%	4%	6%
	Total	504	126	128	117	133	406	83
TRUMP EFFECT ON: People like you	Good	27%	34%	17%	38%	21%	29%	16%
	Bad	47%	38%	59%	33%	55%	45%	61%
	Not much difference	22%	23%	20%	25%	22%	22%	22%
	Combo / depends (not read)	1%	2%	3%	1%	%	1%	1%
	Don't Know / Refused	2%	3%	2%	3%	2%	3%	1%
	Total	504	126	128	117	133	406	83
TRUMP EFFECT ON: Relations with other	Good	23%	26%	8%	38%	22%	25%	10%
countries	Bad	66%	60%	84%	49%	70%	65%	79%
	Not much difference	7%	12%	7%	8%	3%	7%	8%
	Combo / depends (not read)	2%	1%	0%	3%	3%	2%	0%
	Don't Know / Refused	2%	1%	2%	2%	2%	1%	3%
	Total	504	126	128	117	133	406	83



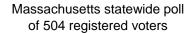
		1								
		OVERAL								
		L		EDUCATION	ON LEVEL	=		INCOME	RANGES	
				Some						
			High	college,	College	A -b		#051-1-	Φ 7 51. (-	
		Overall	School or less	no degree	graduate (BA/BS)	Advance d degree	< \$25k	\$25K to <	\$75k to < \$150k	\$150k +
UNWEIGHTED COUNT	Unweighted count	504		Ŭ	` ,	112	32		162	104
Do you think the ways Donald Trump's uses	Appropriate	13%		14%	8%	11%	3%		16%	16%
Twitter are appropriate or inappropriate,	Inappropriate	80%			87%	85%	80%		79%	81%
given his position?	Don't Know / Undecided (not	6%				4%	17%		5%	
	read)						,.			
	Total	504	162	112	133	89	41	144	156	95
TRUMP EFFECT ON: The country as a	Good	28%	42%	23%	22%	18%	23%	27%	30%	30%
whole	Bad	59%	42%	65%	66%	72%	67%	59%	57%	60%
	Not much difference	9%	13%	8%	7%	7%	9%	9%	11%	8%
	Combo / depends (not read)	1%	0%	2%	2%	1%	0%	2%	%	1%
	Don't Know / Refused	3%	4%	2%	3%	2%	2%	2%	2%	2%
	Total	504	162	112	133	89	41	144	156	95
TRUMP EFFECT ON: The commonwealth	Good	20%	30%	15%	13%	15%	16%	19%	23%	18%
of Massachusetts	Bad	40%	30%	41%	51%	47%	54%	37%	41%	42%
	Not much difference	35%	35%	36%	31%	37%	22%	36%	32%	38%
	Combo / depends (not read)	%	0%	1%	1%	0%	0%	0%	1%	0%
	Don't Know / Refused	5%	5%	7%	4%	2%	8%	7%	3%	1%
	Total	504	162	112	133	89	41	144	156	95
TRUMP EFFECT ON: People like you	Good	27%	36%	22%	24%	24%	21%	21%	33%	30%
	Bad	47%	33%	52%	50%	58%	62%	49%	43%	43%
	Not much difference	22%	29%	20%	20%	17%	13%	26%	21%	22%
	Combo / depends (not read)	1%	1%	3%	2%	0%	0%	2%	2%	0%
	Don't Know / Refused	2%	2%	3%	3%	1%	5%	3%	1%	4%
	Total	504	162	112	133	89	41	144	156	95
TRUMP EFFECT ON: Relations with other	Good	23%	32%	19%	19%	15%	12%	20%	25%	27%
countries	Bad	66%	53%	69%	72%	77%	77%	71%	62%	65%
	Not much difference	7%	10%	6%	6%	6%	6%	5%	12%	5%
	Combo / depends (not read)	2%	3%	1%	2%	1%	0%	2%	1%	3%
	Don't Know / Refused	2%	2%	4%	%	1%	5%	2%	0%	0%
	Total	504	162	112	133	89	41	144	156	95



		OVERAL L		REG	IONS		FAV - TRUMP	FAV - BAKER	FAV - WARRE N	FAV- HEALEY
		Overall	Western / Central MA	Southeas t MA	Outer Boston Suburbs	Boston / Inner Suburbs	Total favorable	Total favorable	Total favorable	Total favorable
UNWEIGHTED COUNT	Unweighted count	504	121	77	179	127	131	347	281	229
Do you think the ways Donald Trump's uses	Appropriate	13%	21%	21%	10%	6%	43%	11%	2%	8%
Twitter are appropriate or inappropriate,	Inappropriate	80%	73%	76%	80%	91%	42%	84%	96%	88%
given his position?	Don't Know / Undecided (not read)	6%	7%	2%	11%	3%	15%	5%	2%	4%
	Total	504	124	80	167	133	141	335	272	204
TRUMP EFFECT ON: The country as a	Good	28%	35%	38%	28%	15%	87%	26%	6%	15%
whole	Bad	59%	51%	59%	55%	71%	5%	60%	85%	78%
	Not much difference	9%	8%	2%	12%	10%	6%	10%	6%	5%
	Combo / depends (not read)	1%	0%	1%	2%	1%	1%	1%	%	%
	Don't Know / Refused	3%	6%	0%	3%	3%	1%	4%	2%	1%
	Total	504	124	80	167	133	141	335	272	204
TRUMP EFFECT ON: The commonwealth	Good	20%	23%	21%	20%	16%	55%	22%	6%	12%
of Massachusetts	Bad	40%	33%	34%	37%	55%	6%	38%	63%	56%
	Not much difference	35%	39%	37%	38%	25%	36%	35%	26%	27%
	Combo / depends (not read)	%	1%	1%	1%	0%	%	%	1%	0%
	Don't Know / Refused	5%	5%	7%	5%	4%	2%	4%	4%	5%
	Total	504	124	80	167	133	141	335	272	204
TRUMP EFFECT ON: People like you	Good	27%	36%	27%	29%	17%	80%	27%	7%	16%
	Bad	47%	41%	44%	42%	60%	2%	46%	71%	63%
	Not much difference	22%	20%	22%	24%	23%	14%	24%	21%	19%
	Combo / depends (not read)	1%	2%	1%	2%	0%	1%	1%	1%	2%
	Don't Know / Refused	2%	1%	6%	3%	1%	3%	2%	1%	%
	Total	504	124	80	167	133	141	335	272	204
TRUMP EFFECT ON: Relations with other	Good	23%	28%	27%	24%	15%	72%	21%	4%	14%
countries	Bad	66%	57%	63%	65%	77%	11%	67%	91%	80%
	Not much difference	7%	12%	4%	8%	5%	13%	8%	2%	4%
	Combo / depends (not read)	2%	1%	5%	2%	%	3%	2%	%	2%
	Don't Know / Refused	2%	1%	2%	1%	3%	1%	2%	2%	%
	Total	504	124	80	167	133	141	335	272	204



		OVERAL L	_	TION OF ATE		R JOB ROVAL	_	MP JOB ROVAL
		Overall	Right direction	Wrong track	Approve	Disappro ve	Approve	Disappro
UNWEIGHTED COUNT	Unweighted count	504	360		371	68	142	
Do you think the ways Donald Trump's uses	Appropriate	13%	9%	27%	12%	24%	41%	1%
Twitter are appropriate or inappropriate,	Inappropriate	80%	87%	60%	82%	67%	43%	98%
given his position?	Don't Know / Undecided (not read)	6%	4%	13%	6%	9%	16%	
	Total	504	365	96	371	68	148	329
TRUMP EFFECT ON: The country as a	Good	28%	19%	58%	28%	38%	82%	4%
whole	Bad	59%	67%	33%	57%	59%	7%	86%
	Not much difference	9%	10%	7%	10%	3%	7%	8%
	Combo / depends (not read)	1%	1%	0%	1%	0%	2%	%
	Don't Know / Refused	3%	3%	2%	3%	0%	2%	2%
	Total	504	365	96	371	68	148	329
TRUMP EFFECT ON: The commonwealth	Good	20%	18%	31%	22%	12%	52%	5%
of Massachusetts	Bad	40%	42%	34%	37%	51%	6%	58%
	Not much difference	35%	36%	28%	37%	29%	37%	32%
	Combo / depends (not read)	%	1%	0%	1%	0%	1%	%
	Don't Know / Refused	5%	3%	7%	4%	8%	4%	5%
	Total	504	365	96	371	68	148	329
TRUMP EFFECT ON: People like you	Good	27%	20%	56%	28%	33%	74%	7%
	Bad	47%	50%	32%	45%	50%	2%	70%
	Not much difference	22%	26%	10%	23%	16%	18%	22%
	Combo / depends (not read)	1%	2%	1%	1%	0%	2%	1%
	Don't Know / Refused	2%	2%	2%	2%	2%	4%	1%
	Total	504	365	96	371	68	148	329
TRUMP EFFECT ON: Relations with other	Good	23%	15%	52%	23%	34%	70%	2%
countries	Bad	66%	75%	39%	65%	62%	11%	94%
	Not much difference	7%	6%	6%	9%	1%	13%	3%
	Combo / depends (not read)	2%	1%	1%	2%	3%	5%	%
	Don't Know / Refused	2%	2%	1%	2%	1%	1%	%
	Total	504	365	96	371	68	148	329





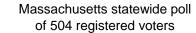
		OVERAL L	UNWEL ADVAN HARASS	NCES /	NFL I	FAN?
		Overall	Yes	No	Yes	No
UNWEIGHTED COUNT	Unweighted count	504	110	386	289	212
Do you think the ways Donald Trump's uses	Appropriate	13%	9%	14%	12%	16%
Twitter are appropriate or inappropriate,	Inappropriate	80%	85%	79%	83%	78%
given his position?	Don't Know / Undecided (not read)	6%	6%	7%	5%	7%
	Total	504	106	389	292	205
TRUMP EFFECT ON: The country as a	Good	28%	21%	30%	28%	27%
whole	Bad	59%	69%	56%	58%	61%
	Not much difference	9%	8%	9%	10%	8%
	Combo / depends (not read)	1%	0%	1%	1%	1%
	Don't Know / Refused	3%	2%	3%	3%	3%
	Total	504	106	389	292	205
TRUMP EFFECT ON: The commonwealth	Good	20%	17%	21%	21%	17%
of Massachusetts	Bad	40%	46%	38%	40%	43%
	Not much difference	35%	33%	35%	35%	34%
	Combo / depends (not read)	%	1%	%	%	1%
	Don't Know / Refused	5%	3%	5%	4%	6%
	Total	504	106	389	292	205
TRUMP EFFECT ON: People like you	Good	27%	22%	29%	27%	26%
	Bad	47%	55%	44%	45%	49%
	Not much difference	22%	20%	23%	25%	20%
	Combo / depends (not read)	1%	1%	2%	1%	2%
	Don't Know / Refused	2%	2%	2%	2%	3%
	Total	504	106	389	292	205
TRUMP EFFECT ON: Relations with other	Good	23%	19%	24%	20%	26%
countries	Bad	66%	75%	64%	69%	64%
	Not much difference	7%	3%	8%	8%	6%
	Combo / depends (not read)	2%	1%	2%	2%	1%
	Don't Know / Refused	2%	2%	2%	1%	3%
	Total	504	106	389	292	205



		OVERAL L	PARTY	' REGISTE	RATION		PART	Y AND GE	NDER	
		Overall	Democra t	Republic an	Unenroll ed / Other	Democra t men	Democra t women		Independ ent men	Independ ent women
UNWEIGHTED COUNT	Unweighted count	504	179		264			61	126	
TRUMP EFFECT ON: The US economy	Good	43%	23%	84%	48%	24%	21%	84%	60%	38%
·	Bad	29%	42%	9%	25%	27%	54%	9%	12%	37%
	Not much difference	20%	26%	4%	19%	36%	19%	4%	23%	15%
	Combo / depends (not read)	2%	2%	1%	2%	3%	1%	1%	2%	2%
	Don't Know / Refused	5%	7%	2%	6%	10%	4%	2%	3%	8%
	Total	504	173	55	276	76	96	55	134	142
TRUMP EFFECT ON: The environment	Good	14%	5%	25%	18%	7%	3%	25%	27%	10%
	Bad	61%	79%	17%	58%	75%	82%	17%	46%	70%
	Not much difference	19%	10%	50%	19%	11%	8%	50%	23%	15%
	Combo / depends (not read)	1%	%	4%	0%	1%	0%	4%	0%	
	Don't Know / Refused	5%	6%	5%	4%	6%	7%	5%	4%	5%
	Total	504	173	55	276	76	96	55	134	142
TRUMP EFFECT ON: Race relations	Good	16%	7%	40%	17%	10%	5%	40%	21%	12%
	Bad	65%	84%	22%	62%	77%	90%	22%	52%	72%
	Not much difference	13%	7%	30%	14%	11%	3%	30%	19%	10%
	Combo / depends (not read)	2%	1%	2%	2%	1%	0%	2%	2%	2%
	Don't Know / Refused	4%	2%	6%	5%	1%	2%	6%	5%	4%
	Total	504	173	55	276	76	96	55	134	142



		OVERAL L	GEN	IDER		AGE CAT	EGORIES	
			-					
		Overall	Male	Female	18 to 29	30 to 44	45 to 59	60+
UNWEIGHTED COUNT	Unweighted count	504	243	261	79	106	162	157
TRUMP EFFECT ON: The US economy	Good	43%	54%	34%	33%	44%	39%	54%
	Bad	29%	16%	42%	36%	27%	35%	21%
	Not much difference	20%	24%	16%	21%	22%	17%	19%
	Combo / depends (not read)	2%	2%	2%	2%	3%	2%	2%
	Don't Know / Refused	5%	5%	6%	9%	4%	7%	4%
	Total	504	243	261	87	130	146	140
TRUMP EFFECT ON: The environment	Good	14%	20%	9%	7%	8%	12%	28%
	Bad	61%	51%	70%	79%	67%	61%	44%
	Not much difference	19%	23%	15%	10%	20%	18%	26%
	Combo / depends (not read)	1%	%	1%	1%	1%	1%	0%
	Don't Know / Refused	5%	5%	5%	4%	5%	8%	2%
	Total	504	243	261	87	130	146	140
TRUMP EFFECT ON: Race relations	Good	16%	22%	11%	7%	11%	10%	32%
	Bad	65%	55%	75%	79%	70%	67%	51%
	Not much difference	13%	18%	9%	10%	11%	17%	14%
	Combo / depends (not read)	2%	2%	2%	3%	4%	%	0%
	Don't Know / Refused	4%	3%	4%	1%	4%	6%	3%
	Total	504	243	261	87	130	146	140





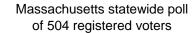
			i e					
		OVERAL						
		L		AGE AND	GENDER		R.A	ACE
				Women			White /	
		0	Men age	age 18-	Men age			
UNWEIGHTED COUNT	I Invesighted count	Overall	18-49 117	49	50+	age 50+	n 411	All others
******	Unweighted count	504		112	_	_		
TRUMP EFFECT ON: The US economy	Good	43%	51%	31%	56%	36%	47%	23%
	Bad	29%	19%	44%	13%	40%	28%	39%
	Not much difference	20%	22%	16%	25%	16%	18%	27%
	Combo / depends (not read)	2%	3%	2%	1%	2%	2%	3%
	Don't Know / Refused	5%	4%	7%	5%	6%	5%	7%
	Total	504	126	128	117	133	406	83
TRUMP EFFECT ON: The environment	Good	14%	15%	4%	26%	14%	16%	4%
	Bad	61%	60%	76%	42%	64%	59%	73%
	Not much difference	19%	21%	12%	26%	18%	20%	11%
	Combo / depends (not read)	1%	%	1%	0%	1%	1%	1%
	Don't Know / Refused	5%	4%	7%	6%	3%	4%	11%
	Total	504	126	128	117	133	406	83
TRUMP EFFECT ON: Race relations	Good	16%	16%	5%	27%	16%	17%	6%
	Bad	65%	63%	79%	48%	70%	62%	86%
	Not much difference	13%	14%	11%	23%	7%	15%	6%
	Combo / depends (not read)	2%	3%	3%	0%	1%	1%	2%
	Don't Know / Refused	4%	4%	2%	2%	6%	4%	1%
	Total	504	126	128	117	133	406	83



OVERAL L **EDUCATION LEVEL INCOME RANGES** Some High college, College School or \$25k to < \$75k to < graduate Advance no less degree (BA/BS) d degree < \$25k \$75k \$150k \$150k + Overall **UNWEIGHTED COUNT** Unweighted count 504 74 126 184 112 137 162 104 36% 39% 41% 25% 38% 52% 50% TRUMP EFFECT ON: The US economy Good 43% 53% 33% Bad 29% 20% 35% 35% 35% 39% 24% 20% Not much difference 20% 22% 17% 20% 16% 34% 19% 14% 25% Combo / depends (not read) 2% 0% 7% 1% 1% 0% 1% 3% 2% 4% Don't Know / Refused 5% 4% 6% 4% 10% 5% 3% 7% 504 162 112 133 144 156 95 Total 89 41 TRUMP EFFECT ON: The environment Good 14% 21% 13% 11% 8% 5% 17% 15% 14% 62% Bad 61% 41% 63% 73% 78% 62% 64% 61% 30% 15% Not much difference 19% 14% 11% 27% 16% 18% 23% Combo / depends (not read) 1% 0% 2% 0% 0% 0% 1% 0% Don't Know / Refused 5% 7% 7% 2% 3% 6% 4% 4% 2% Total 504 162 112 133 89 41 144 156 95 19% TRUMP EFFECT ON: Race relations Good 16% 24% 12% 12% 11% 4% 18% 14% Bad 72% 69% 65% 52% 65% 76% 74% 67% 62% Not much difference 13% 18% 15% 12% 19% 10% 18% 11% 8% Combo / depends (not read) 2% 2% 3% 1% 0% 3% 1% 2% 0% Don't Know / Refused 5% 3% 2% 3% 1% 4% 4% 1% 4% 144 95 504 162 112 133 89 41 156 Total

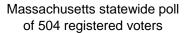


		OVERAL L		REG	IONS		FAV - TRUMP	FAV - BAKER	FAV - WARRE N	FAV- HEALEY
		Overall	Western / Central MA	Southeas t MA	Outer Boston Suburbs	Boston / Inner Suburbs	Total favorable	Total favorable	Total favorable	Total favorable
UNWEIGHTED COUNT	Unweighted count	504	121	77	179		131	347	281	229
TRUMP EFFECT ON: The US economy	Good	43%	47%	50%	46%	32%	92%	44%	18%	30%
	Bad	29%	35%	22%	25%	34%	3%	29%	45%	37%
	Not much difference	20%	14%	22%	19%	24%	5%	21%	26%	25%
	Combo / depends (not read)	2%	1%	3%	2%	2%	%	2%	3%	3%
	Don't Know / Refused	5%	3%	3%	7%	8%	0%	5%	8%	6%
	Total	504	124	80	167	133	141	335	272	204
TRUMP EFFECT ON: The environment	Good	14%	16%	23%	15%	7%	42%	12%	2%	4%
	Bad	61%	50%	58%	58%	76%	11%	62%	85%	79%
	Not much difference	19%	26%	18%	22%	11%	38%	20%	8%	14%
	Combo / depends (not read)	1%	1%	0%	1%	0%	1%	0%	%	0%
	Don't Know / Refused	5%	7%	2%	5%	6%	9%	6%	4%	3%
	Total	504	124	80	167	133	141	335	272	204
TRUMP EFFECT ON: Race relations	Good	16%	17%	28%	14%	10%	52%	14%	2%	9%
	Bad	65%	54%	56%	66%	80%	11%	67%	90%	82%
	Not much difference	13%	21%	10%	14%	8%	26%	14%	6%	6%
	Combo / depends (not read)	2%	5%	2%	1%	0%	3%	1%	%	0%
	Don't Know / Refused	4%	3%	4%	5%	2%	8%	4%	2%	3%
	Total	504	124	80	167	133	141	335	272	204





		OVERAL L	DIRECT ST/	TION OF ATE	BAKE APPR	R JOB OVAL		IP JOB ROVAL
		Overall	Right direction	Wrong track	Approve	Disappro ve	Approve	Disappro ve
UNWEIGHTED COUNT	Unweighted count	504	360	102	371	68	142	337
TRUMP EFFECT ON: The US economy	Good	43%	39%	59%	45%	47%	92%	20%
	Bad	29%	32%	24%	28%	25%	%	45%
	Not much difference	20%	21%	15%	21%	20%	7%	26%
	Combo / depends (not read)	2%	3%	0%	1%	2%	%	3%
	Don't Know / Refused	5%	6%	2%	5%	5%	%	7%
	Total	504	365	96	371	68	148	329
TRUMP EFFECT ON: The environment	Good	14%	9%	33%	13%	19%	39%	3%
	Bad	61%	68%	36%	60%	60%	12%	85%
	Not much difference	19%	18%	24%	21%	20%	39%	9%
	Combo / depends (not read)	1%	%	1%	%	0%	2%	%
	Don't Know / Refused	5%	5%	6%	6%	1%	8%	2%
	Total	504	365	96	371	68	148	329
TRUMP EFFECT ON: Race relations	Good	16%	9%	39%	15%	30%	51%	1%
	Bad	65%	73%	41%	65%	59%	14%	91%
	Not much difference	13%	13%	15%	15%	8%	25%	6%
	Combo / depends (not read)	2%	1%	0%	2%	0%	3%	%
	Don't Know / Refused	4%	3%	5%	4%	3%	8%	2%
	Total	504	365	96	371	68	148	329





		OVERAL L	7.2770207		NFL F	FAN?
		Overall	Yes	No	Yes	No
UNWEIGHTED COUNT	Unweighted count	504	110	386	289	212
TRUMP EFFECT ON: The US economy	Good	43%	37%	46%	45%	39%
	Bad	29%	39%	26%	27%	34%
	Not much difference	20%	14%	21%	22%	17%
	Combo / depends (not read)	2%	2%	2%	1%	3%
	Don't Know / Refused	5%	6%	5%	5%	6%
	Total	504	106	389	292	205
TRUMP EFFECT ON: The environment	Good	14%	8%	17%	14%	15%
	Bad	61%	70%	58%	61%	61%
	Not much difference	19%	18%	19%	21%	17%
	Combo / depends (not read)	1%	2%	%	%	1%
	Don't Know / Refused	5%	3%	6%	4%	6%
	Total	504	106	389	292	205
TRUMP EFFECT ON: Race relations	Good	16%	8%	18%	15%	17%
	Bad	65%	72%	63%	67%	64%
	Not much difference	13%	16%	13%	14%	13%
	Combo / depends (not read)	2%	1%	2%	2%	2%
	Don't Know / Refused	4%	3%	4%	2%	5%
	Total	504	106	389	292	205



economy, or not make much of a

difference?

OVERAL L PARTY REGISTRATION PARTY AND GENDER Unenroll Independ Democra Republic Democra Democra Republic Independ ed / ent Other t men t women ans ent men women Overall UNWEIGHTED COUNT Unweighted count 504 179 61 264 78 101 61 126 138 29% 18% TRUMP EFFECT ON: Journalism and the Good 20% 11% 34% 23% 14% 9% 34% media Bad 63% 74% 51% 58% 66% 81% 51% 50% 66% Not much difference 9% 4% 4% 12% 2% 6% 4% 16% 9% Combo / depends (not read) 4% 4% 9% 2% 9% 1% 9% 2% 3% 4% Don't Know / Refused 4% 6% 1% 4% 9% 4% 1% 4% 504 173 55 276 76 96 55 134 142 Total Do you support or oppose the tax law Strongly support 13% 6% 32% 13% 8% 5% 32% 21% 5% recently passed by Congress and signed 20% Somewhat support 18% 4% 36% 23% 3% 5% 36% 26% into law? PROBE: And would you say your 14% 10% 7% 18% 9% 11% 7% 22% 14% Somewhat oppose strongly support/oppose, or just somewhat? Strongly oppose 39% 64% 5% 31% 67% 61% 5% 25% 38% Don't Know / Undecided (not 16% 16% 20% 15% 14% 18% 20% 6% 23% read) Total 504 173 55 276 76 96 55 134 142 10% 69% 36% 11% 9% 69% 47% 25% Do you support or oppose the tax law 31% Support recently passed by Congress and signed 53% 74% 11% 49% 75% 72% 11% 47% 52% Oppose into law? PROBE: And would you say your Don't Know / Undecided (not 16% 16% 20% 15% 14% 18% 20% 6% 23% strongly support/oppose, or just somewhat? read) Total 504 173 55 276 76 96 55 134 142 Do you think the new changes to the tax 34% 14% 70% 40% 15% 12% 70% 53% 28% Help code will help the economy, hurt the

37%

20%

9%

504

58%

18%

11%

173

12%

12%

6%

55

29%

23%

8%

276

52%

22%

11%

76

63%

15%

10%

96

12%

12%

6%

55

21%

23%

4%

134

37%

23%

12%

142

Hurt

Total

Not much difference

Don't Know / Refused



		OVERAL L	GEN	DER		AGE CAT	EGORIES	
		Overall	Male	Female	18 to 29	30 to 44	45 to 59	60+
UNWEIGHTED COUNT	Unweighted count	504	243	261	79	106	162	157
TRUMP EFFECT ON: Journalism and the	Good	20%	27%	14%	15%	21%	21%	22%
media	Bad	63%	55%	71%	69%	65%	63%	58%
	Not much difference	9%	10%	8%	10%	9%	8%	8%
	Combo / depends (not read)	4%	4%	4%	1%	4%	3%	6%
	Don't Know / Refused	4%	5%	3%	5%	1%	5%	6%
	Total	504	243	261	87	130	146	140
Do you support or oppose the tax law	Strongly support	13%	20%	6%	4%	10%	13%	21%
recently passed by Congress and signed	Somewhat support	18%	20%	16%	14%	18%	17%	21%
into law? PROBE: And would you say your	Somewhat oppose	14%	15%	13%	28%	12%	13%	8%
strongly support/oppose, or just somewhat?	Strongly oppose	39%	35%	43%	41%	43%	43%	32%
	Don't Know / Undecided (not read)	16%	10%	21%	13%	18%	14%	17%
	Total	504	243	261	87	130	146	140
Do you support or oppose the tax law	Support	31%	40%	22%	18%	28%	30%	42%
recently passed by Congress and signed	Oppose	53%	50%	57%	69%	55%	55%	41%
into law? PROBE: And would you say your strongly support/oppose, or just somewhat?	Don't Know / Undecided (not read)	16%	10%	21%	13%	18%	14%	17%
	Total	504	243	261	87	130	146	140
Do you think the new changes to the tax	Help	34%	45%	24%	20%	31%	34%	46%
code will help the economy, hurt the	Hurt	37%	28%	45%	49%	41%	38%	25%
economy, or not make much of a difference?	Not much difference	20%	21%	19%	22%	19%	18%	22%
unierence:	Don't Know / Refused	9%	6%	12%	10%	9%	10%	6%
	Total	504	243	261	87	130	146	140



			Ī					
		OVERAL						
		L		AGE AND	GENDER		RA	CE
				Women			White /	
		0	Men age	age 18- 49	Men age		Caucasia	۸ ۱۱ مدام مام
UNWEIGHTED COUNT	Unweighted count	Overall 504	18-49 117	49 112	50+ 126	age 50+ 149	n 411	All others
TRUMP EFFECT ON: Journalism and the		20%	25%	13%	28%	16%		9%
media	Good							
media	Bad	63%	57%	73%	52%	68%		69%
	Not much difference	9%	11%	9%	9%			
	Combo / depends (not read)	4%	3%	2%	4%	6%		
	Don't Know / Refused	4%	4%	3%	7%	4%	3%	13%
	Total	504	126	128	117	133	406	83
Do you support or oppose the tax law	Strongly support	13%	19%	1%	22%	11%	15%	5%
ecently passed by Congress and signed	Somewhat support	18%	18%	14%	22%	18%	20%	5%
into law? PROBE: And would you say your	Somewhat oppose	14%	22%	14%	7%	12%	13%	20%
strongly support/oppose, or just somewhat?	Strongly oppose	39%	37%	46%	34%	41%	39%	46%
	Don't Know / Undecided (not read)	16%	5%	25%	15%	18%	14%	24%
	Total	504	126	128	117	133	406	83
Do you support or oppose the tax law	Support	31%	36%	15%	44%	29%	34%	10%
recently passed by Congress and signed	Oppose	53%	58%	60%	41%	53%	52%	66%
into law? PROBE: And would you say your strongly support/oppose, or just somewhat?	Don't Know / Undecided (not read)	16%	5%	25%	15%	18%	14%	24%
	Total	504	126	128	117	133	406	83
Do you think the new changes to the tax	Help	34%	40%	18%	50%	30%	38%	14%
code will help the economy, hurt the	Hurt	37%	35%	48%	21%	43%	36%	45%
economy, or not make much of a	Not much difference	20%	19%	20%	23%	17%	20%	20%
difference?	Don't Know / Refused	9%	5%	13%	6%	10%	6%	21%
	Total	504	126	128	117	133	406	83




OVERAL L **EDUCATION LEVEL INCOME RANGES** Some High college. College School or \$25k to < \$75k to < graduate Advance no less degree (BA/BS) d degree < \$25k \$75k \$150k \$150k + Overall UNWEIGHTED COUNT Unweighted count 504 74 126 184 112 32 137 162 104 22% 24% 21% TRUMP EFFECT ON: Journalism and the Good 20% 21% 21% 14% 13% 21% media Bad 63% 59% 60% 67% 68% 78% 61% 56% 71% Not much difference 9% 10% 8% 8% 10% 6% 9% 11% 7% Combo / depends (not read) 4% 4% 5% 1% 4% 1% 5% 4% 2% 0% Don't Know / Refused 4% 6% 5% 2% 3% 2% 4% 5% 504 162 112 133 89 144 156 95 Total 41 Do you support or oppose the tax law Strongly support 13% 16% 12% 15% 8% 6% 12% 16% 16% recently passed by Congress and signed 17% Somewhat support 18% 23% 16% 13% 17% 14% 15% 21% into law? PROBE: And would you say your 19% 14% 10% 18% 13% 15% 7% 16% 14% Somewhat oppose strongly support/oppose, or just somewhat? Strongly oppose 39% 31% 39% 46% 48% 44% 42% 39% 37% Don't Know / Undecided (not 16% 20% 15% 13% 12% 29% 14% 10% 10% read) Total 504 162 112 133 89 41 144 156 95 39% 27% 28% 25% 20% 27% 37% 33% Do you support or oppose the tax law 31% Support recently passed by Congress and signed 53% 41% 58% 60% 63% 51% 59% 54% 56% Oppose into law? PROBE: And would you say your Don't Know / Undecided (not 16% 20% 15% 13% 12% 29% 14% 10% 10% strongly support/oppose, or just somewhat? read) Total 504 162 112 133 89 41 144 156 95 Do you think the new changes to the tax 34% 45% 28% 31% 27% 19% 30% 42% 37% Help code will help the economy, hurt the 27% 42% 44% 40% 41% 41% 34% 36% Hurt 37% economy, or not make much of a Not much difference 20% 21% 18% 18% 24% 29% 21% 18% 23% difference? Don't Know / Refused 9% 7% 12% 7% 9% 10% 8% 6% 4% 95 Total 504 162 112 133 89 41 144 156



FAV -WARRE **OVERAL** FAV -FAV -FAV-TRUMP **BAKER HEALEY** L **REGIONS** Ν Western Boston / Outer Southeas / Central **Boston** Inner Total Total Total Total MA t MA Suburbs Suburbs favorable favorable favorable favorable Overall UNWEIGHTED COUNT Unweighted count 504 121 77 179 127 131 347 281 229 25% 13% 49% 17% 15% TRUMP EFFECT ON: Journalism and the Good 20% 25% 20% 8% media Bad 63% 61% 53% 60% 75% 35% 67% 77% 75% Not much difference 9% 12% 12% 9% 4% 8% 9% 6% 6% Combo / depends (not read) 4% 1% 7% 6% 1% 5% 3% 3% 2% 3% Don't Know / Refused 4% 1% 3% 5% 8% 3% 4% 6% 504 124 80 133 141 335 272 204 Total 167 Do you support or oppose the tax law Strongly support 13% 16% 13% 13% 9% 39% 12% 1% 6% recently passed by Congress and signed 14% Somewhat support 18% 23% 20% 21% 8% 38% 17% 5% into law? PROBE: And would you say your 15% 17% 15% 14% 12% 15% 14% 3% 16% Somewhat oppose strongly support/oppose, or just somewhat? Strongly oppose 39% 34% 35% 37% 50% 7% 37% 62% 54% Don't Know / Undecided (not 16% 14% 17% 14% 19% 12% 17% 17% 12% read) Total 504 124 80 167 133 141 335 272 204 39% 34% 34% 17% 78% 30% 20% Do you support or oppose the tax law 31% 6% Support recently passed by Congress and signed 53% 46% 50% 52% 64% 10% 53% 77% 68% Oppose into law? PROBE: And would you say your Don't Know / Undecided (not 16% 14% 17% 14% 19% 12% 17% 17% 12% strongly support/oppose, or just somewhat? read) Total 504 124 80 167 133 141 335 272 204 Do you think the new changes to the tax 34% 39% 35% 41% 21% 83% 34% 10% 23% Help code will help the economy, hurt the 27% 36% 47% 3% 36% 59% 47% Hurt 37% 34% economy, or not make much of a Not much difference 20% 24% 27% 16% 17% 10% 21% 19% 22% difference? Don't Know / Refused 9% 2% 11% 8% 15% 3% 9% 12% 8% Total 504 124 80 167 133 141 335 272 204



		OVERAL	DIRECT	TION OF		R JOB	TRUM	
		L	STA	ATE	APPR	OVAL	APPR	OVAL
			Right	Wrong		Disappro		Disappro
		Overall	direction	track	Approve	ve	Approve	ve
UNWEIGHTED COUNT	Unweighted count	504	360	102	371	68	142	337
TRUMP EFFECT ON: Journalism and the	Good	20%	16%	37%	19%	32%	47%	8%
media	Bad	63%	69%	45%	63%	61%	35%	78%
	Not much difference	9%	8%	9%	10%	4%	9%	7%
	Combo / depends (not read)	4%	4%	5%	4%	2%	5%	3%
	Don't Know / Refused	4%	4%	4%	5%	1%	4%	4%
	Total	504	365	96	371	68	148	329
Do you support or oppose the tax law	Strongly support	13%	9%	27%	13%	20%	38%	2%
recently passed by Congress and signed	Somewhat support	18%	17%	26%	19%	20%	42%	7%
into law? PROBE: And would you say your strongly support/oppose, or just somewhat?	Somewhat oppose	14%	17%	8%	15%	4%	3%	19%
strongly supportroppose, or just somewhat:	Strongly oppose	39%	43%	26%	36%	50%	4%	58%
	Don't Know / Undecided (not read)	16%	15%	13%	17%	5%	13%	15%
	Total	504	365	96	371	68	148	329
Do you support or oppose the tax law	Support	31%	25%	53%	32%	41%	79%	8%
recently passed by Congress and signed	Oppose	53%	59%	34%	51%	54%	7%	77%
into law? PROBE: And would you say your strongly support/oppose, or just somewhat?	Don't Know / Undecided (not read)	16%	15%	13%	17%	5%	13%	15%
	Total	504	365	96	371	68	148	329
Do you think the new changes to the tax	Help	34%	28%	56%	37%	38%	84%	11%
code will help the economy, hurt the	Hurt	37%	41%	27%	34%	46%	3%	55%
economy, or not make much of a difference?	Not much difference	20%	21%	16%	21%	11%	11%	23%
difference:	Don't Know / Refused	9%	10%	1%	9%	5%	3%	11%
	Total	504	365	96	371	68	148	329





		OVERAL L	UNWEL ADVAN HARASS	ICES /	NFL F	-AN?
		Overall	Yes	No	Yes	No
UNWEIGHTED COUNT	Unweighted count	504	110	386	289	212
TRUMP EFFECT ON: Journalism and the	Good	20%	19%	21%	21%	20%
media	Bad	63%	72%	60%	66%	59%
	Not much difference	9%	3%	10%	8%	10%
	Combo / depends (not read)	4%	3%	4%	2%	6%
	Don't Know / Refused	4%	3%	5%	3%	5%
	Total	504	106	389	292	205
Do you support or oppose the tax law	Strongly support	13%	6%	15%	14%	11%
recently passed by Congress and signed	Somewhat support	18%	24%	17%	19%	17%
into law? PROBE: And would you say your	Somewhat oppose	14%	14%	14%	15%	11%
strongly support/oppose, or just somewhat?	Strongly oppose	39%	41%	39%	39%	42%
	Don't Know / Undecided (not read)	16%	16%	15%	14%	19%
	Total	504	106	389	292	205
Do you support or oppose the tax law	Support	31%	29%	32%	32%	29%
recently passed by Congress and signed	Oppose	53%	55%	53%	54%	53%
into law? PROBE: And would you say your strongly support/oppose, or just somewhat?	Don't Know / Undecided (not read)	16%	16%	15%	14%	19%
	Total	504	106	389	292	205
Do you think the new changes to the tax	Help	34%	29%	36%	34%	32%
code will help the economy, hurt the	Hurt	37%	49%	34%	35%	41%
economy, or not make much of a difference?	Not much difference	20%	11%	22%	23%	16%
rumerence?	Don't Know / Refused	9%	11%	8%	7%	12%
	Total	504	106	389	292	205



			1			ı				
		OVERAL								
		L	PARTY	REGISTE	RATION		PART	Y AND GE	NDER	
					Unenroll					Independ
		Overell	Democra t	Republic	ed / Other			Republic		
UNWEIGHTED COUNT	Unweighted count	Overall 504	179	an 61	264	t men 78	t women 101	ans 61	ent men 126	women 138
Do you think the next tax law will mostly help	G .	64%	81%	_	_	76%	85%			68%
READ AND ROTATE, or everyone about the	The middle class	10%	5%			4%	6%			10%
same?	The lower class	10%	3%		14%	4%	2%		0%	2%
	Everyone about the same	19%	4%		20%	6%	3%		26%	14%
	Don't Know / Refused	6%	7%		6%	10%	4%		5%	6%
	Total	504	173		276					142
Now that the new tax law is in place, do you	Go up	34%	41%		31%	35%	46%		23%	40%
think your federal taxes will READ AND	Go down	23%	21%		23%	23%	19%		30%	17%
ROTATE?	Stay about the same	33%	26%	37%	36%	29%	23%		44%	30%
	Don't Know / Refused	10%	12%	7%	9%	13%	12%			14%
	Total	504	173							142
Have you ever received an unwelcome	Yes	21%	19%	28%	20%	11%	26%		7%	33%
sexual advance or other verbal or physical	No	77%	80%	67%	78%	89%	72%		92%	64%
harassment of a sexual nature at work?	Don't Know / Refused (not read)	2%	1%		2%	0%	1%		1%	
	Don't Know / Keruseu (not read)	270	1 70	370	270	070	1 70	370	1 /0	270
	Total	504	173	55	276	76	96	55	134	142
Have recent revelations about sexual	Yes	9%	8%	14%	8%	13%	4%	14%	10%	7%
harassment caused you to change your	No	89%	89%	85%	90%	84%	94%	85%	89%	91%
current behavior towards coworkers or colleagues?	Don't Know / Refused (not read)	2%	3%	1%	2%	3%	2%	1%	2%	2%
	Total	504	173	55	276	76	96	55	134	142
Have recent revelations about sexual	Yes	14%	13%	9%	16%	13%	13%	9%	15%	16%
harassment caused you to rethink your past	No	84%	85%	90%	83%	85%	84%	90%	84%	82%
behavior towards coworkers or colleagues?	Don't Know / Refused (not read)	2%	2%	1%	2%	2%	2%	1%	1%	2%
	Total	504	173			76	96		134	142
Do you think tackle football is safe or unsafe	Safe	20%	14%	25%	23%	18%	10%	25%	31%	16%
for children before high school	Unsafe	75%	81%	65%	73%	77%	85%	65%	63%	83%
	Don't Know / Refused (not read)	5%	5%	10%	4%	5%	5%	10%	6%	1%
	Total	504	173	55	276	76	96	55	134	142



Field dates: January 5-7, 2018	
--------------------------------	--

		OVERAL L	GEN	IDER		AGE CAT	EGORIES	
		Overall	Male	Female	18 to 29	30 to 44	45 to 59	60+
UNWEIGHTED COUNT	Unweighted count	504	243		79	106	162	157
Do you think the next tax law will mostly help	The upper class	64%	55%	72%	75%	62%	62%	59%
READ AND ROTATE, or everyone about the		10%	13%	8%	12%	8%	10%	13%
same?	The lower class	1%	1%	2%	2%	3%	0%	2%
	Everyone about the same	19%	24%	13%	6%	21%	21%	22%
	Don't Know / Refused	6%	6%	5%	6%	7%	7%	4%
	Total	504	243	261	87	130	146	140
Now that the new tax law is in place, do you	Go up	34%	27%	41%	47%	28%	35%	31%
think your federal taxes will READ AND	Go down	23%	27%	20%	12%	37%	22%	19%
ROTATE?	Stay about the same	33%	40%	26%	29%	31%	32%	38%
	Don't Know / Refused	10%	6%	13%	13%	4%	11%	12%
	Total	504	243	261	87	130	146	140
Have you ever received an unwelcome	Yes	21%	8%	33%	16%	29%	26%	11%
sexual advance or other verbal or physical	No	77%	90%	65%	83%	70%	71%	87%
harassment of a sexual nature at work?	Don't Know / Refused (not read)	2%	2%	2%	1%	2%	3%	2%
	Total	504	243	261	87	130	146	140
Have recent revelations about sexual	Yes	9%	10%	7%	9%	13%	8%	6%
harassment caused you to change your	No	89%	88%	91%	91%	84%	91%	91%
current behavior towards coworkers or colleagues?	Don't Know / Refused (not read)	2%	2%	2%	0%	3%	1%	4%
	Total	504	243	261	87	130	146	140
Have recent revelations about sexual	Yes	14%	13%	15%	20%	16%	16%	6%
harassment caused you to rethink your past	No	84%	86%	83%	80%	82%	83%	91%
behavior towards coworkers or colleagues?	Don't Know / Refused (not read)	2%	2%	2%	0%	2%	1%	3%
	Total	504	243	261	87	130	146	140
Do you think tackle football is safe or unsafe	Safe	20%	27%	14%	28%	19%	20%	16%
for children before high school	Unsafe	75%	67%	82%	72%	74%	75%	78%
	Don't Know / Refused (not read)	5%	6%	4%	0%	7%	4%	7%
	Total	504	243	261	87	130	146	140



Field dates: January 5-7, 20	18
------------------------------	----

		O)/EDAI						
		OVERAL L		AGE AND	GENDER		R.A	ACE .
		Overall	Men age 18-49	Women age 18- 49	Men age 50+		White / Caucasia	All others
UNWEIGHTED COUNT	Unweighted count	504	10-49	112	126	age 50+ 149	n 411	
Do you think the next tax law will mostly help	The upper class	64%	57%	74%	54%	69%	62%	
READ AND ROTATE, or everyone about the	The middle class	10%	15%	6%	11%	10%	12%	
same?	The lower class	1%	2%	2%	0%	2%	1270	
	Everyone about the same	19%	22%	11%	27%	16%	21%	
	Don't Know / Refused	6%	5%	7%	8%	3%	5%	
	Total	504	126	128	117	133	406	
Now that the new tax law is in place, do you	Go up	34%	30%	41%	24%	41%	32%	
Now that the new tax law is in place, do you think your federal taxes will READ AND ROTATE?	Go down	23%	34%	21%	24%	18%	24%	
		33%	34%	26%	47%	27%	36%	
	Stay about the same Don't Know / Refused	10%	34%	12%	9%	14%	36% 7%	
	Total	504	126	128	117	133	406	
Have you ever received an unwelcome sexual advance or other verbal or physical	Yes	21%	12%	37%	4%	29%	22%	
harassment of a sexual nature at work?	No No	77%	88%	61%	93%	69%	76%	
	Don't Know / Refused (not read)	2%	1%	2%	3%	2%	2%	1%
	Total	504	126	128	117	133	406	83
Have recent revelations about sexual	Yes	9%	11%	10%	10%	5%	7%	18%
harassment caused you to change your	No	89%	88%	88%	87%	93%	91%	82%
current behavior towards coworkers or colleagues?	Don't Know / Refused (not read)	2%	1%	2%	3%	2%	2%	0%
	Total	504	126	128	117	133	406	83
Have recent revelations about sexual	Yes	14%	14%	19%	11%	11%	14%	15%
harassment caused you to rethink your past	No	84%	84%	80%	87%	86%	84%	85%
behavior towards coworkers or colleagues?	Don't Know / Refused (not read)	2%	1%	1%	2%	3%	2%	0%
	Total	504	126	128	117	133	406	83
Do you think tackle football is safe or unsafe	Safe	20%	33%	18%	21%	10%	20%	21%
for children before high school	Unsafe	75%	62%	80%	72%	85%	75%	73%
	Don't Know / Refused (not read)	5%	5%	2%	7%	5%	4%	6%
	Total	504	126	128	117	133	406	83



		OVERAL			21.1.5.75.				5.11050	
		L	High School or less	Some college, no degree	College graduate	Advance d degree	< \$25k		\$75k to < \$150k	\$150k +
UNWEIGHTED COUNT	Unweighted count	504	74	126	184	112	32	137	162	104
Do you think the next tax law will mostly help READ AND ROTATE, or everyone about the	The upper class	64%	57%	65%	68%	71%	79%	72%	60%	59%
	The middle class	10%	17%	6%	9%	6%	4%	12%	12%	12%
same?	The lower class	1%	3%	1%	0%	1%	0%	1%	0%	1%
	Everyone about the same	19%	20%	17%	19%	17%	10%	12%	23%	26%
	Don't Know / Refused	6%	3%	10%	4%	4%	6%	4%	5%	2%
	Total	504	162	112	133	89	41	144	156	95
Now that the new tax law is in place, do you	Go up	34%	34%	38%	32%	32%	37%	40%	30%	26%
think your federal taxes will READ AND	Go down	23%	24%	18%	25%	25%	12%	21%	24%	35%
ROTATE?	Stay about the same	33%	29%	30%	37%	39%	40%	29%	38%	35%
	Don't Know / Refused	10%	13%	13%	7%	4%	11%	10%	8%	4%
	Total	504	162	112	133	89	41	144	156	95
Have you ever received an unwelcome	Yes	21%	13%	14%	31%	29%	12%	21%	22%	23%
sexual advance or other verbal or physical	No	77%	84%	84%	68%	71%	88%	76%	76%	76%
harassment of a sexual nature at work?	Don't Know / Refused (not read)	2%	3%	2%	1%	0%	0%	3%	2%	1%
	Total	504	162	112	133	89	41	144	156	95
Have recent revelations about sexual	Yes	9%	6%	9%	10%	11%	10%	9%	11%	9%
harassment caused you to change your	No	89%	94%	87%	87%	87%	89%	88%	88%	90%
current behavior towards coworkers or colleagues?	Don't Know / Refused (not read)	2%	0%	4%	3%	1%	1%	3%	1%	1%
	Total	504	162	112	133	89	41	144	156	95
Have recent revelations about sexual	Yes	14%	10%	15%	20%	11%	13%	15%	11%	19%
harassment caused you to rethink your past	No	84%	89%	83%	79%	87%	87%	82%	87%	79%
behavior towards coworkers or colleagues?	Don't Know / Refused (not read)	2%	1%	2%	1%	2%	0%	2%	1%	1%
	Total	504	162	112	133	89	41	144	156	95
Do you think tackle football is safe or unsafe	Safe	20%	21%	22%	22%	13%	16%	22%	24%	18%
for children before high school	Unsafe	75%	72%	76%	75%	83%	84%	72%	73%	80%
	Don't Know / Refused (not read)	5%	7%	2%	3%	4%	0%	6%	3%	1%
	Total	504	162	112	133	89	41	144	156	95



Field	dates:	January	5-7,	2018	

		OVERAL L		REG	IONS		FAV - TRUMP	FAV - BAKER	FAV - WARRE N	FAV- HEALEY
		Overall	Western / Central MA	Southeas t MA	Outer Boston Suburbs	Boston / Inner Suburbs	Total favorable	Total favorable	Total favorable	Total favorable
UNWEIGHTED COUNT	Unweighted count	504	121	77	179	127	131	347	281	229
Do you think the next tax law will mostly help	The upper class	64%	56%	63%	59%	76%	19%	64%	86%	79%
READ AND ROTATE, or everyone about the	The middle class	10%	14%	8%	13%	5%	24%	10%	4%	6%
same?	The lower class	1%	1%	0%	2%	3%	1%	1%	1%	0%
	Everyone about the same	19%	27%	20%	19%	9%	52%	19%	2%	11%
	Don't Know / Refused	6%	2%	8%	6%	7%	5%	6%	7%	4%
	Total	504	124	80	167	133	141	335	272	204
Now that the new tax law is in place, do you	Go up	34%	38%	37%	29%	35%	15%	35%	45%	39%
think your federal taxes will READ AND	Go down	23%	24%	20%	21%	27%	40%	23%	14%	18%
ROTATE?	Stay about the same	33%	33%	37%	35%	28%	39%	34%	28%	35%
	Don't Know / Refused	10%	6%	6%	15%	9%	7%	7%	13%	8%
	Total	504	124	80	167	133	141	335	272	204
Have you ever received an unwelcome	Yes	21%	22%	20%	19%	23%	16%	21%	25%	25%
sexual advance or other verbal or physical	No	77%	74%	78%	80%	77%	83%	77%	73%	72%
harassment of a sexual nature at work?	Don't Know / Refused (not read)	2%	4%	1%	2%	0%	1%	2%	2%	3%
	Total	504	124	80	167	133		335	272	204
Have recent revelations about sexual	Yes	9%	5%	5%	10%	13%	6%	7%	10%	7%
harassment caused you to change your	No	89%	93%	92%	88%	86%	92%	91%	88%	90%
current behavior towards coworkers or colleagues?	Don't Know / Refused (not read)	2%	2%	3%	2%	1%	2%	2%	2%	3%
	Total	504	124	80	167	133	141	335	272	204
Have recent revelations about sexual	Yes	14%	13%	14%	9%	22%	7%	14%	17%	13%
harassment caused you to rethink your past	No	84%	85%	81%	91%	78%	92%	84%	81%	85%
behavior towards coworkers or colleagues?	Don't Know / Refused (not read)	2%	2%	5%	1%	%	1%	2%	2%	2%
	Total	504	124	80	167	133	141	335	272	204
Do you think tackle football is safe or unsafe	Safe	20%	23%	25%	19%	17%	33%	21%	13%	17%
for children before high school	Unsafe	75%	70%	72%	76%	80%	59%	74%	84%	80%
	Don't Know / Refused (not read)	5%	8%	3%	5%	4%	8%	5%	3%	3%
	Total	504	124	80	167	133	141	335	272	204



		OVERAL L	_	TION OF ATE		R JOB ROVAL	_	IP JOB ROVAL
		Overall	Right direction	Wrong track	Approve	Disappro ve	Approve	Disappro ve
UNWEIGHTED COUNT	Unweighted count	504	360	102	371	68	142	337
Do you think the next tax law will mostly help	The upper class	64%	69%	41%	63%	63%	20%	84%
READ AND ROTATE, or everyone about the	The middle class	10%	8%	21%	10%	12%	24%	4%
same?	The lower class	1%	2%	1%	1%	0%	1%	2%
	Everyone about the same	19%	16%	33%	21%	19%	51%	4%
	Don't Know / Refused	6%	6%	3%	6%	5%	4%	6%
	Total	504	365	96	371	68	148	329
Now that the new tax law is in place, do you	Go up	34%	35%	29%	34%	39%	16%	42%
think your federal taxes will READ AND ROTATE?	Go down	23%	22%	30%	24%	24%	37%	18%
	Stay about the same	33%	32%	40%	36%	28%	41%	28%
	Don't Know / Refused	10%	10%	1%	7%	10%	5%	11%
	Total	504	365	96	371	68	148	329
Have you ever received an unwelcome	Yes	21%	21%	21%	21%	23%	15%	24%
sexual advance or other verbal or physical	No	77%	77%	78%	77%	75%	85%	74%
harassment of a sexual nature at work?	Don't Know / Refused (not read)	2%	2%	1%	2%	1%	0%	2%
	Total	504	365	96	371	68	148	329
Have recent revelations about sexual	Yes	9%	9%	12%	8%	12%	7%	10%
harassment caused you to change your	No	89%	90%	84%	90%	86%	92%	88%
current behavior towards coworkers or colleagues?	Don't Know / Refused (not read)	2%	2%	4%	2%	2%	1%	2%
	Total	504	365	96	371	68	148	329
Have recent revelations about sexual	Yes	14%	14%	13%	14%	13%	8%	17%
harassment caused you to rethink your past	No	84%	85%	84%	84%	85%	92%	81%
behavior towards coworkers or colleagues?	Don't Know / Refused (not read)	2%	2%	3%	2%	1%	%	2%
	Total	504	365	96	371	68	148	329
Do you think tackle football is safe or unsafe	Safe	20%	19%	28%	20%	18%	32%	16%
for children before high school	Unsafe	75%	77%	68%	75%	76%	61%	82%
	Don't Know / Refused (not read)	5%	4%	5%	5%	6%	7%	3%
	Total	504	365	96	371	68	148	329

		OVERAL L	UNWEL ADVAN HARASS	NCES /	NFL I	-AN?
		Overall	Yes	No	Yes	No
UNWEIGHTED COUNT	Unweighted count	504	110	386	289	212
Do you think the next tax law will mostly help	• • • • • • • • • • • • • • • • • • • •	64%	69%	62%	64%	63%
READ AND ROTATE, or everyone about the same?	The middle class	10%	6%	12%	8%	13%
Same?	The lower class	1%	1%	2%	2%	1%
	Everyone about the same	19%	20%	19%	20%	16%
	Don't Know / Refused	6%	4%	6%	5%	7%
	Total	504	106	389	292	205
Now that the new tax law is in place, do you	Go up	34%	43%	32%	34%	34%
think your federal taxes will READ AND	Go down	23%	22%	24%	22%	26%
ROTATE?	Stay about the same	33%	27%	34%	35%	29%
	Don't Know / Refused	10%	7%	10%	9%	10%
	Total	504	106	389	292	205
Have you ever received an unwelcome	Yes	21%	100%	0%	19%	24%
sexual advance or other verbal or physical	No	77%	0%	100%	79%	74%
harassment of a sexual nature at work?	Don't Know / Refused (not read)	2%	0%	0%	2%	2%
	Total	504	106	389	292	205
Have recent revelations about sexual	Yes	9%	17%	7%	9%	9%
harassment caused you to change your	No	89%	81%	92%	90%	88%
current behavior towards coworkers or colleagues?	Don't Know / Refused (not read)	2%	2%	1%	2%	3%
	Total	504	106	389	292	205
Have recent revelations about sexual	Yes	14%	30%	10%	15%	13%
harassment caused you to rethink your past	No	84%	69%	89%	84%	85%
behavior towards coworkers or colleagues?	Don't Know / Refused (not read)	2%	1%	1%	1%	2%
	Total	504	106	389	292	205
Do you think tackle football is safe or unsafe	Safe	20%	14%	22%	23%	15%
for children before high school	Unsafe	75%	85%	73%	74%	77%
	Don't Know / Refused (not read)	5%	1%	5%	3%	8%
	Total	504	106	389	292	205



bur		setts statewide poll egistered voters	Field dates: January 5-7, 2018				
	OVERAL						

		OVERAL								
		L	PARTY	' REGISTR	RATION		PART	Y AND GE	NDER	
		Overall	Democra t	Republic an	Unenroll ed / Other	Democra t men	Democra t women	Republic ans	Independ ent men	Independ ent women
UNWEIGHTED COUNT	Unweighted count	504	179		264	78	101	61	126	
Do you think tackle football is safe or unsafe	Safe	34%	26%	45%	37%	30%	22%	45%	46%	29%
for children in high school	Unsafe	59%	68%	45%	56%	65%	70%	45%	45%	67%
	Don't Know / Refused (not read)	7%	7%	9%	6%	5%	8%	9%	9%	4%
	Total	504			276		96	55		
Would you say you are an NFL football fan,	Yes I am	58%		63%	54%	69%	58%	63%	63%	
or not?	No I am not	41%		34%	44%	31%	42%	34%	33%	
	Don't Know / Refused (not read)	1%	0%	3%	2%	0%	0%	3%	4%	0%
	Total	504	173	55	276	76	96	55	134	142
Has any of these recent news reports about	More NFL football	1%	0%	3%	1%	0%	0%	3%	2%	0%
head injuries in the NFL made you watch	Less NFL football	8%	10%	5%	7%	10%	10%	5%	7%	7%
or has it not changed the amount you watch NFL football?	Has made no change	91%	90%	93%	92%	90%	90%	93%	90%	93%
INI L TOOLDAIT!	Don't Know / Refused (not read)	%	0%	0%	%	0%	0%	0%	1%	0%
	Total	504	173	55	276	76	96	55	134	142
Would you support or oppose more	Support	73%	79%	63%	72%	67%	88%	63%	60%	83%
government regulation of youth football	Oppose	22%	16%	31%	24%	29%	6%	31%	35%	13%
aimed at reducing head injuries?	Don't Know / Refused (not read)	5%	5%	5%	5%	4%	6%	5%	6%	4%
	Total	504	173	55	276	76	96	55	134	142
Would you support or oppose more	Support	72%	81%	55%	70%	72%	89%	55%	56%	84%
government regulation of high school	Oppose	24%	16%	40%	26%	26%	7%	40%	40%	12%
football aimed at reducing head injuries?	Don't Know / Refused (not read)	4%	3%	5%	4%	2%	4%	5%	5%	4%
	Total	504	173	55	276	76	96	55		142
Would you support or oppose more	Support	56%	66%	41%	52%	49%	80%	41%		74%
government regulation of NFL football aimed		36%	26%	48%	40%	41%	14%	48%	61%	21%
at reducing head injuries?	Don't Know / Refused (not read)	8%	8%	11%	8%	10%	6%	11%	10%	6%
	Total	504	173	55	276	76	96	55	134	142



OVERAL L **GENDER** AGE CATEGORIES 18 to 29 30 to 44 45 to 59 60+ Overall Male Female UNWEIGHTED COUNT Unweighted count 504 243 261 79 106 162 157 28% 32% 34% 28% Do you think tackle football is safe or unsafe Safe 34% 41% 48% for children in high school 59% 51% 67% 52% 61% 56% 64% Unsafe Don't Know / Refused (not read) 7% 8% 5% 1% 6% 10% 8% Total 504 243 261 87 130 146 140 Would you say you are an NFL football fan, Yes I am 58% 66% 51% 59% 51% 64% 57% or not? 41% 32% 49% 38% 49% 34% 42% No I am not Don't Know / Refused (not read) 1% 2% 1% 3% 0% 2% 1% 504 243 261 87 130 Total 146 140 More NFL football 1% 1% 3% 0% 0% Has any of these recent news reports about 1% 1% head injuries in the NFL made you watch... Less NFL football 8% 8% 8% 7% 10% 5% 8% or has it not changed the amount you watch Has made no change 91% 91% 92% 90% 90% 93% 92% NFL football? Don't Know / Refused (not read) 0% 0% 0% 0% 504 Total 243 261 87 130 140 146 Would you support or oppose more Support 73% 63% 83% 82% 69% 75% 70% government regulation of youth football Oppose 22% 32% 12% 12% 28% 19% 25% aimed at reducing head injuries? Don't Know / Refused (not read) 5% 5% 5% 6% 3% 6% 6% Total 504 243 261 87 130 140 146 83% 65% 75% 71% Would you support or oppose more Support 72% 60% 81% government regulation of high school 23% 24% 36% 13% 16% 33% 21% Oppose football aimed at reducing head injuries? Don't Know / Refused (not read) 4% 4% 4% 3% 3% 4% 6% 504 261 Total 243 87 130 146 140 Would you support or oppose more 56% 38% 73% 64% 53% 54% 56% Support government regulation of NFL football aimed Oppose 36% 53% 20% 30% 43% 35% 35% at reducing head injuries? Don't Know / Refused (not read) 8% 9% 7% 7% 4% 11% 9%

504

243

261

87

130

146

140

Total



	setts statewide poll egistered voters	Field dates: January 5-7, 2018

		OVERAL						
		L		AGE AND	GENDER		RA	CE
			Men age	Women age 18-	Men age	Women	White / Caucasia	
		Overall	18-49	49	50+	age 50+	n	All others
UNWEIGHTED COUNT	Unweighted count	504	117	112		149	411	71
Do you think tackle football is safe or unsafe	Safe	34%	45%	33%	36%	23%	33%	36%
for children in high school	Unsafe	59%	49%	63%	53%	71%	60%	56%
	Don't Know / Refused (not read)	7%	6%	4%	11%	6%	6%	8%
	Total	504	126	128	117	133	406	83
Would you say you are an NFL football fan, or not?	Yes I am	58%	69%	41%	62%	60%	59%	54%
	No I am not	41%	27%	59%	38%	39%	40%	43%
	Don't Know / Refused (not read)	1%	4%	0%	0%	1%	1%	3%
	Total	504	126	128	117	133	406	83
Has any of these recent news reports about	More NFL football	1%	2%	0%	0%	1%	1%	0%
head injuries in the NFL made you watch	Less NFL football	8%	9%	8%	6%	8%	7%	11%
or has it not changed the amount you watch NFL football?	Has made no change	91%	88%	92%	94%	91%	92%	88%
NFL TOOLDAIT?	Don't Know / Refused (not read)	%	1%	0%	0%	0%	0%	1%
	Total	504	126	128	117	133	406	83
Would you support or oppose more	Support	73%	62%	85%	64%	81%	73%	77%
government regulation of youth football	Oppose	22%	35%	10%	30%	14%	23%	16%
aimed at reducing head injuries?	Don't Know / Refused (not read)	5%	3%	4%	7%	5%	4%	7%
	Total	504	126	128	117	133	406	83
Would you support or oppose more	Support	72%	56%	85%	65%	81%	70%	83%
government regulation of high school	Oppose	24%	41%	11%	30%	14%	26%	12%
football aimed at reducing head injuries?	Don't Know / Refused (not read)	4%	3%	3%	5%	5%	4%	5%
	Total	504	126	128	117	133	406	83
Would you support or oppose more	Support	56%	34%	77%	42%	68%	55%	64%
government regulation of NFL football aimed	Oppose	36%	60%	16%	46%	24%	38%	24%
at reducing head injuries?	Don't Know / Refused (not read)	8%	6%	6%	12%	8%	7%	12%
	Total	504	126	128	117	133	406	83



		OVERAL L		EDUCATION	CATION LEVEL INCOME R				RANGES	
		Overall	High School or less	Some college, no degree		Advance d degree	< \$25k	\$25k to < \$75k	\$75k to < \$150k	\$150k +
UNWEIGHTED COUNT	Unweighted count	504	74	126	184	112	32	137	162	104
Do you think tackle football is safe or unsafe	Safe	34%	37%	40%	34%	24%	35%	38%	37%	28%
for children in high school	Unsafe	59%	55%	57%	61%	69%	65%	57%	57%	66%
	Don't Know / Refused (not read)	7%	8%	3%	6%	7%	0%	5%	6%	6%
	Total	504	162	112	133	89	41	144	156	95
Would you say you are an NFL football fan,	Yes I am	58%	67%	58%	60%	42%	72%	52%	59%	65%
or not?	No I am not	41%	29%	42%	40%	58%	28%	47%	40%	35%
	Don't Know / Refused (not read)	1%	4%	0%	0%	0%	0%	2%	2%	0%
	Total	504	162	112	133	89	41	144	156	95
Has any of these recent news reports about	More NFL football	1%	2%	1%	0%	0%	0%	1%	0%	3%
head injuries in the NFL made you watch	Less NFL football	8%	7%	5%	9%	12%	14%	4%	10%	11%
or has it not changed the amount you watch	Has made no change	91%	92%	94%	91%	87%	86%	94%	90%	87%
NFL football?	Don't Know / Refused (not read)	%	0%	0%	0%	1%	0%	%	0%	0%
	Total	504	162	112	133	89	41	144	156	95
Would you support or oppose more	Support	73%	67%	73%	73%	86%	74%	78%	70%	76%
government regulation of youth football	Oppose	22%	29%	21%	22%	10%	16%	19%	28%	18%
aimed at reducing head injuries?	Don't Know / Refused (not read)	5%	4%	7%	5%	4%	10%	3%	3%	6%
	Total	504	162	112	133	89	41	144	156	95
Would you support or oppose more government regulation of high school football aimed at reducing head injuries?	Support	72%	68%	69%	76%	82%	76%	79%	67%	71%
	Oppose	24%	30%	24%	20%	15%	20%	17%	30%	24%
	Don't Know / Refused (not read)	4%	2%	7%	5%	3%	4%	3%	3%	5%
	Total	504	162	112	133	89	41	144	156	95
Would you support or oppose more government regulation of NFL football aimed at reducing head injuries?	Support	56%	49%	59%	55%	66%	49%	70%	48%	53%
	Oppose	36%	42%	33%	36%	28%	36%	23%	46%	42%
	Don't Know / Refused (not read)	8%	9%	8%	9%	5%	15%	6%	6%	5%
	Total	504	162	112	133	89	41	144	156	95



Field dates: January 5-7, 2018	
--------------------------------	--

		OVERAL L		REG	IONS		FAV - TRUMP	FAV - BAKER	FAV - WARRE N	FAV- HEALEY
		Overall	Western / Central MA	Southeas t MA	Outer Boston Suburbs	Boston / Inner Suburbs	Total favorable	Total favorable	Total favorable	Total favorable
UNWEIGHTED COUNT	Unweighted count	504	121	77	179	127	131	347	281	229
Do you think tackle football is safe or unsafe	Safe	34%	39%	35%	35%	28%	52%	33%	23%	26%
for children in high school	Unsafe	59%	52%	59%	58%	66%	39%	59%	72%	68%
	Don't Know / Refused (not read)	7%	9%	7%	7%	6%	9%	8%	5%	5%
	Total	504	124	80	167	133	141	335	272	204
Would you say you are an NFL football fan,	Yes I am	58%	48%	55%	68%	56%	55%	60%	56%	58%
or not?	No I am not	41%	50%	45%	31%	42%	43%	39%	43%	40%
	Don't Know / Refused (not read)	1%	1%	0%	2%	2%	3%	1%	1%	1%
	Total	504	124	80	167	133	141	335	272	204
Has any of these recent news reports about	More NFL football	1%	1%	0%	2%	0%	%	1%	%	%
head injuries in the NFL made you watch	Less NFL football	8%	6%	5%	7%	11%	6%	8%	9%	9%
or has it not changed the amount you watch NFL football?	Has made no change	91%	93%	95%	91%	89%	93%	91%	90%	91%
NFL football?	Don't Know / Refused (not read)	%	0%	0%	%	0%	0%	%	%	0%
	Total	504	124	80	167	133	141	335	272	204
Would you support or oppose more	Support	73%	76%	62%	69%	82%	53%	75%	82%	79%
government regulation of youth football	Oppose	22%	17%	32%	26%	15%	44%	20%	12%	16%
aimed at reducing head injuries?	Don't Know / Refused (not read)	5%	7%	7%	4%	3%	3%	5%	6%	5%
	Total	504	124	80	167	133	141	335	272	204
Would you support or oppose more government regulation of high school football aimed at reducing head injuries?	Support	72%	68%	64%	69%	86%	51%	74%	84%	79%
	Oppose	24%	25%	33%	27%	12%	45%	23%	12%	16%
	Don't Know / Refused (not read)	4%	6%	3%	4%	2%	4%	4%	4%	4%
	Total	504	124	80	167	133	141	335	272	204
Would you support or oppose more government regulation of NFL football aimed at reducing head injuries?	Support	56%	54%	53%	47%	71%	38%	56%	64%	62%
	Oppose	36%	34%	38%	48%	22%	57%	36%	25%	30%
	Don't Know / Refused (not read)	8%	12%	9%	5%	7%	5%	8%	11%	8%
	Total	504	124	80	167	133	141	335	272	204



vbur	Massachus of 504 re			Field dates: January 5-7, 2018				
	OVERAL L	DIRECTION OF BAKER JOB STATE APPROVAL		P JOB OVAL				
		Right	Wrong		Disappro	Disappro	0	

		OVERAL DIRECTION OF L STATE		BAKER JOB APPROVAL		_	IP JOB ROVAL	
			Right	Wrong		Disappro		Disappro
		Overall	direction	track	Approve	ve	Approve	ve
UNWEIGHTED COUNT	Unweighted count	504	360	102	371	68		337
Do you think tackle football is safe or unsafe	Safe	34%	33%	44%	34%	33%	50%	28%
for children in high school	Unsafe	59%	61%	48%	59%	60%	42%	68%
	Don't Know / Refused (not read)	7%	6%	8%	8%	7%	7%	4%
	Total	504	365	96	371	68	148	329
Would you say you are an NFL football fan,	Yes I am	58%	61%	52%	59%	58%	54%	60%
or not?	No I am not	41%	38%	45%	39%	42%	43%	40%
	Don't Know / Refused (not read)	1%	1%	3%	2%	0%	3%	1%
	Total	504	365	96	371	68	148	329
Has any of these recent news reports about	More NFL football	1%	1%	0%	%	0%	%	1%
head injuries in the NFL made you watch	Less NFL football	8%	8%	7%	7%	13%	5%	10%
or has it not changed the amount you watch NFL football?	Has made no change	91%	90%	93%	93%	87%	94%	89%
	Don't Know / Refused (not read)	%	%	0%	0%	0%	0%	%
	Total	504	365	96	371	68	148	329
Would you support or oppose more	Support	73%	80%	52%	74%	68%	56%	80%
government regulation of youth football	Oppose	22%	16%	44%	22%	32%	40%	14%
aimed at reducing head injuries?	Don't Know / Refused (not read)	5%	4%	4%	5%	0%	4%	5%
	Total	504	365	96	371	68	148	329
Would you support or oppose more	Support	72%	78%	53%	72%	70%	52%	81%
government regulation of high school football aimed at reducing head injuries?	Oppose	24%	18%	45%	24%	30%	43%	16%
	Don't Know / Refused (not read)	4%	3%	2%	4%	1%	5%	4%
	Total	504	365	96	371	68	148	329
Would you support or oppose more government regulation of NFL football aimed at reducing head injuries?	Support	56%	61%	40%	55%	50%	40%	63%
	Oppose	36%	32%	53%	37%	44%	55%	28%
	Don't Know / Refused (not read)	8%	7%	7%	7%	6%	5%	9%
	Total	504	365	96	371	68	148	329



UNWELCOME OVERAL ADVANCES / HARASSMENT? NFL FAN? Overall Yes No No Yes UNWEIGHTED COUNT Unweighted count 504 110 386 289 212 34% 31% 36% Do you think tackle football is safe or unsafe Safe 40% 24% for children in high school 59% 67% 57% 54% 68% Unsafe Don't Know / Refused (not read) 7% 1% 8% 6% 8% Total 504 106 389 292 205 Would you say you are an NFL football fan, Yes I am 58% 53% 59% 100% 0% or not? 41% 47% 39% 0% 100% No I am not Don't Know / Refused (not read) 1% 0% 2% 0% 0% 504 106 389 292 205 Total Has any of these recent news reports about More NFL football 1% 1% 1% 1% head injuries in the NFL made you watch... Less NFL football 8% 7% 8% 7% 10% or has it not changed the amount you watch Has made no change 91% 92% 91% 92% 90% NFL football? Don't Know / Refused (not read) 1% 0% 0% 504 205 Total 106 389 292 Would you support or oppose more Support 73% 80% 72% 76% 69% government regulation of youth football Oppose 22% 14% 23% 20% 24% aimed at reducing head injuries? 7% Don't Know / Refused (not read) 5% 6% 5% 4% Total 504 106 389 292 205 78% 71% Would you support or oppose more Support 72% 76% 68% government regulation of high school 25% 25% Oppose 24% 17% 23% football aimed at reducing head injuries? Don't Know / Refused (not read) 4% 6% 4% 2% 7% 504 389 292 205 Total 106 Would you support or oppose more 56% 60% 55% 57% 55% Support government regulation of NFL football aimed Oppose 36% 29% 38% 38% 33% at reducing head injuries? Don't Know / Refused (not read) 8% 10% 7% 6% 12% Total 504 106 389 292 205